



Mutual funds market in Asia Large, growing and attractive



			FUM 2003 (GBP Bn)	
San San	Japan	419	217	27
	Korea	130	83	18
	China	34	12	48
	India	34	16	33
%	Taiwan	31	43	(11)
**	Hong Kong*	22	18	8
	Singapore	9	6	16
,	Malaysia**	7	4	23

Source: Cerulli Associates, Monetary Authority of Singapore, Association of Mutual Funds in India, Securities Inv Trust Association, KITCA, * local retail funds only, **Securities Commission of Malaysia (private funds only)

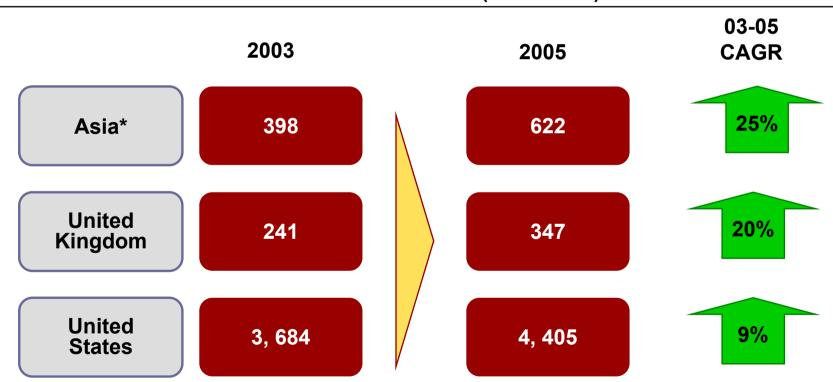
FUM = Funds Under Management



Growth of mutual funds markets

The Asian mutual fund market is growing faster than the UK and the US

Mutual funds market FUM (in GBP Bn)



Source: Cerulli and Internal Research * Asia comprises 9 countries that PCA operates in



There are presently 450mn potential mutual fund customers in Asia

Asian population by countries

Asia Japan **South Korea** China **Hong Kong Taiwan Vietnam Philippines** Thailand India Malaysia -Indonesia **Singapore**

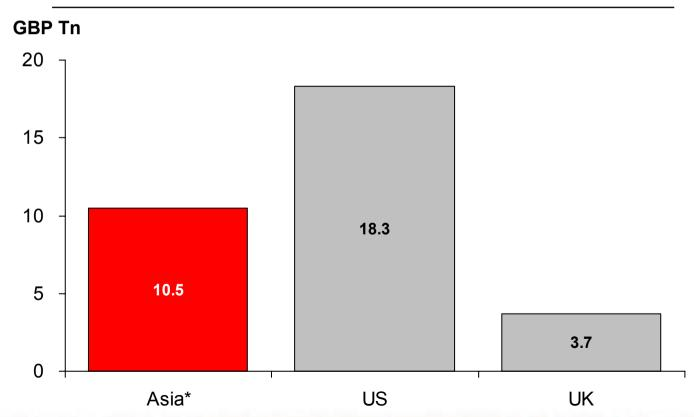
		<u>Million</u>
*‡	China	1,315
•	India	1,110
	Japan	128
*	Vietnam	85
	Korea	49
(*	Malaysia	26
*	Taiwan	23
(::	Singapore	4
	Indonesia	221
	Philippines	83
	Thailand	64



Asian household financial assets

Household financial assets are 3 times the size of UK and half the size of US

Household financial assets 2005



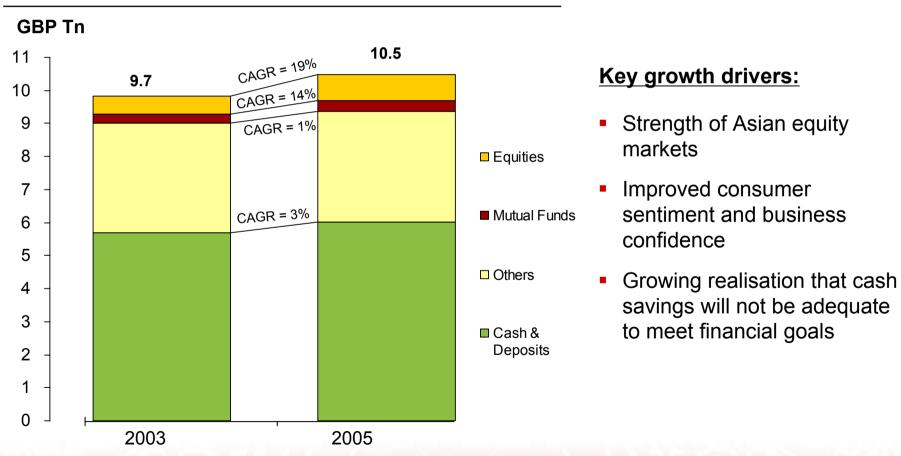
Source: Citibank, Internal Research * Asia comprises the twelve countries PCA have presence in



Shift in Asian household financial assets

Increase in demand for equities and mutual funds

Asia's* household financial asset mix



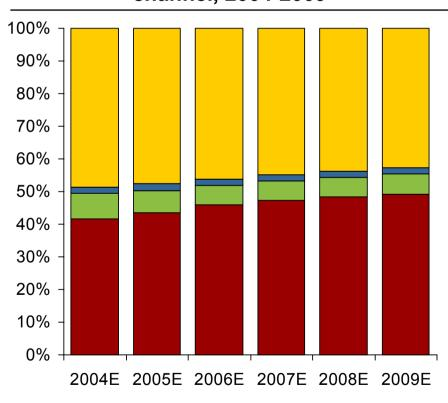
Source: Citibank, Internal Research * Asia comprises the twelve countries PCA have presence in



Distribution channel

Banks are expected to dominate distribution of mutual funds

Asia mutual fund FUM market share by channel, 2004-2009



Major banks' presence in Asia



■ Banks ■ Direct ■ IFA ■ Brokerage and Others

Source: Cerulli Associates



Mutual funds in Asia Opportunities for growth

- 1. Large population
- 2. Positive economic outlook and growing wealth
- 3. High propensity to save
- 4. Very low penetration for mutual funds
- 5. Increasing needs for investment vehicles
- 6. Increasing awareness for retirement needs

Penetration of mutual funds:
Mutual funds as a % of total household financial assets

20%

