UDENTIAL CORPORATION PLC ANNUAL REPORT 1990



PRUDENTIAL CORPORATION



PRUDENCE, REPRESENTING THE
CARDINAL VIRTUE OF WISE
CONDUCT, HAS BEEN PORTRAYED
IN MANY DIFFERENT WAYS
DURING THE HISTORY OF
PRUDENTIAL. HER QUALITIES OF
WISDOM, CONFIDENCE AND
HONEST SELF-APPRAISAL ARE AS
RELEVANT TODAY AS THEY WERE
WHEN PRUDENTIAL WAS
FOUNDED IN 1848.



Prudential is one of the world's largest and strongest financial services groups. Its main businesses are life assurance, pensions, general insurance (called property and casualty in many countries), investment management, unit trusts and reinsurance. It has more than eight million customers and is Britain's biggest institutional investor with funds under management in excess of £43 billion.

In all its core businesses Prudential seeks to be a leading provider of services with a reputation for security and integrity, for value for money and quality of service.

In promoting its businesses Prudential's tims are:

- to increase profitability and earnings per share and thus reward our shareholders, encourage investment and facilitate further expansion;
- to give customer satisfaction through high quality products accompanied by high standards of service, courtesy and fair dealing;
- to provide our staff with the leadership, training and working conditions essential to their success and to operate personnel policies based on ability with no discrimination on grounds of sex, marital status, creed, race, nationality or disability;
- to abide by the spirit of laws as well as their letter and to be a significant contributor to the development and well-being of the wider community in which we operate.

CONTENTS

FINANCIAL HIGHLIGHTS 3

chairman's statement 4

CHIEF EXECUTIVE'S REVIEW 9

REVIEW OF OPERATIONS 23

DIRECTORS 29

DIRECTORS' REPORT 30

NOTICE OF MEETING 32

FINANCIAL CALENDAR 32

CONSOLIDATED PROFIT AND LOSS ACCOUNT 33

CONSOLIDATED BALANCE SHEET 34

BALANCE SHEET OF THE COMPANY 35

SHAREHOLDERS' SOURCE AND APPLICATION OF FUNDS 36

ACCOUNTING POLICIES 37


notes on the accounts -39

REPORT OF THE AUDITORS 47

FIVE YEAR REVIEW 48

STATISTICAL ANALYSIS -50

GROUP MANAGEMENT 52




LATEST IN THE LONG SERIES

DETAILING THE PROGRESS

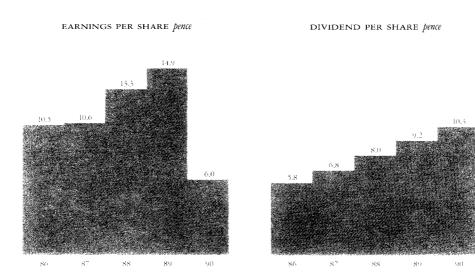
OF PRUDENTIAL.

IN THESE PAGES, IN ADDITION TO
THE DETAILED FINANCIAL
REPORT, WE DESCRIBE THE KEY
EVENTS OF 1990, PROVIDE A
FLAVOUR OF THE OPPORTUNITIES
AVAILABLE TO THE GROUP AND
EXPLAIN A LITTLE OF THE
COMPLEXITIES OF OUR BUSINESS.




FINANCIAL HIGHLIGHTS

PROFIT SUMMARY	1990	1989
Profit on ordinary activities before tax	£243.8m	£385.5m
Profit on ordinary activities after tax	£111.2m	£274.9m
Profit attributable to shareholders after extraordinary items	£144.0m	€274.9m
Earnings per share	6.0p	14.9p
Dividend per share	10.3p	9.2p



PROFIT BEFORE TAX £ millions



CHAIRMAN'S STATEMENT

1990 was a difficult and disappointing year for Prudential. Our profit before tax fell by 37 per cent to £243.8 million and earnings per share fell to 6.0 pence from 14.9 pence. We have however increased our total dividend for the year to 10.3 pence per share, an increase of 12 per cent over 1989. This dividend is well covered by the profits from long-term business and our decision reflects our confidence in the continuing strength of that business as well as in our ability to bring about a material improvement in the profitability of our other activities.

Our long-term business continued the good progress of recent years, notwithstanding the fall of investment returns and stock market values associated with developing recession in our major markets. Total premium income from life and pensions business exceeded $\mathcal{L}5$ billion for the first time. Long-term profits increased to $\mathcal{L}367.1$ million from $\mathcal{L}358.9$ million.

In the United Kingdom, as elsewhere, sharp falls in equity and property values clearly affected



the performance of the funds backing our withprofits contracts but the financial strength of those funds meant that we were able to cushion the impact on our policyholders. We maintained or increased the amounts payable on policies becoming claims at the longest durations, with small reductions at the shortest terms.

The bonuses which we declare are aimed to ensure that on a claim arising the policyholder is provided with the results of investing premiums in the pool of assets comprising the fund. Part of the bonuses are declared as guaranteed additions to the policy, and the level has regard particularly to the long-term rate of interest. Given the acceptance by Government of policies designed to reduce the rate of inflation, it is our view that interest rates are likely to move lower. It was therefore realistic to reduce the rates of these guaranteed additions in the United Kingdom. We are confident that, through the operation of the bonus system, we shall continue to give our policyholders a good return on their invested premiums.

The strength of our long-term funds is of great value to our shareholders as well as being of considerable benefit to our policyholders. At present this is not reflected in our accounts. We have taken a lead in developing a more consistent and meaningful way of presenting results for the life insurance industry and once this is agreed, I hope before the end of this year, it is our intention to adopt it.

In his Chairman's Statement last year my predecessor, Lord Hunt, mentioned the downturn in the general insurance cycle. That downturn was even more pronounced in 1990 and results were also very significantly affected by the unfavourable conditions under which general

SINCE OUR FARLIEST DAYS,
PROTECTION OF THE FAMILY AND
ITS MEMBERS AGAINST FINANCIAL
HARDSHIP HAS BEEN A PRINCIPAL
CONCERN FOR PRUDENTIAL.

ALTHOUGH OUTWARDLY TODAY'S

FAMILY IS DIFFERENT FROM

THOSE WE SERVED IN THE PAST,

THE NEED FOR PROTECTION,

LONG-TERM SAVING AND

EFFECTIVE INVESTMENT REMAINS.

insurance business operated. Both our direct business through Prudential Assurance and our reinsurance business through Mercantile and General were affected, and in the latter case results worsened as more information became available in relation to earlier years' claims.

In consequence, the general insurance result was very bad with a loss of £185.0 million compared with a loss of £8.6 million in 1989. Premium income at £1,155 million was unchanged as the downturn in the insurance cycle made it difficult to secure higher premiums on existing business and to acquire new business on acceptable terms.

Whilst the results of general insurance business are cyclical, losses of the order seen in 1990 cannot be sustained. A number of significant price increases have already been made and other steps are being taken to improve the results. The improvement in premium levels which has already occurred in certain sections of the reinsurance market is, I hope, a first step in a more general improvement of market conditions.

Following the very heavy losses incurred in our estate agency business in 1989, we carried out a detailed review of that business. That review led to the decision announced in July to close 175 branches, followed by the later decision announced in November to sell the remaining branches. We are now well on the way to completing this process. The 1990 accounts reflect the full costs of the decisions made and we expect no charges to future profit in this respect.

We are convinced that the decision to discontinue estate agency business, painful and embarrassing as it was having regard to the



resources we had committed to it, was the right course for us. When we reviewed how our estate agency business could be restored to profit we also considered how appropriate it was to Prudential in current circumstances. Our decision to enter estate agency was part of our strategy to enhance our distribution capability for our insurance and savings products. However, developments which are taking place in distribution channels in Prudential and in the market as a whole led us to the conclusion that the additional sales from this source would not be sufficient to justify further investment of management and financial resources to enable the estate agency chain to operate at a satisfactory level of profit, given our current assessment of the housing market in the 1990s.

The development of legislation in the European Community in the financial services area, notably in relation to insurance, has lagged behind that in other areas in the run up to the

CHAIRMAN'S STATEMENT

(continued)

Common Market. Nevertheless this is now proceeding with more urgency and the direction seems clear; that is that a United Kingdom based insurance company will in due course be able to sell its products in another member state without the necessity of developing an insurance base there. As Community legislation develops we shall be making efforts to develop the sale of our pension and savings products in other countries in the Community.

There has been considerable debate on the subject of the encouragement of wider individual ownership of shares. We well understand the objective that in this way there would be a better understanding of the importance of the profitability of business. At the same time we believe that unless an individual has sufficient assets to create a sensibly diversified portfolio it is preferable that he should spread his risks by investment in collective investment funds such as with-profits and unit-linked insurance policies, unit trusts and personal equity plans.

For very many years the auditors to the Corporation have been Deloitte Haskins & Sells. In the autumn of 1989, the United Kingdom arm of that firm merged with Coopers & Lybrand, whilst its overseas practices merged with Touche Ross. As a consequence, we were faced with using a number of different auditing firms around the Group. In these circumstances, the board decided to review its future audit arrangements and we will be recommending at our forthcoming Annual General Meeting that Price Waterhouse be appointed as auditors to the Corporation in place


of the existing merged firm of Coopers & Lybrand Deloitte. We also intend to appoint them as auditors to most of our subsidiary companies.

Three directors retire at the Annual General Meeting. The Rt Hon James Ramsden, who became a director in 1972 and was Deputy Chairman from 1976-1982, has served through a period of very considerable change in the Group's affairs. Mr Peter Moody, a director since 1981 and Deputy Chairman from 1984-1988, had previously had a distinguished career with Prudential, retiring in 1980 as Joint Secretary and Group Chief Investment Manager. Sir Ronald Dearing joined the board in 1987 and it is unfortunate that pressure of other duties has led to his being able to serve for only one term. We have much benefited from their wise advice and I thank them all.

Sir Alex Jarratt completes his term as Deputy Chairman at the Annual General Meeting but he will remain on the board. The directors intend to elect Mr Michael Abrahams to succeed him as Deputy Chairman.

For my last five years as Group Chief Executive it was a privilege to work with Lord Hunt as Chairman. He remains on the board, but I would like to take this opportunity of thanking him for the support which he gave to me. I also thank all Prudential staff throughout the world for the efforts they have made in such a demanding year.

SIR BRIAN CORBY 19 APRIL 1991



Sir Brian Corby. Chairman of Prudential Corporation.



Mick Newmards Chief Executive of Prudential Corporation.

CHIEF EXECUTIVE'S REVIEW

My first year as Chief Executive was a difficult one. The general economic environment in which we operated was poor, both in the United Kingdom and in our main overseas markets. As a consequence our life assurance, pensions and investment businesses traded in subdued markets and we suffered falls in the value of our investment portfolios. The poor economic conditions were also reflected in high levels of theft and fire claims in our general insurance businesses. More grievously our general insurance businesses were severely affected by violent wind storms in the United Kingdom and North Western Europe in the early part of the year, serious flooding in the United Kingdom and a summer drought which exacerbated problems of subsidence. Overall our general insurance business turned in an appallingly bad loss. Also during the year we took a number of difficult and unpalatable decisions.

Yet, as I shall attempt to describe to you, I believe we also made substantial progress during the year towards strengthening the Group for the future.

I wish to deal in some detail with actions we are taking in our major businesses to improve their competitive positions for the medium and longer term future and give my perspective on some of the difficult decisions of last year.

LONG-TERM FUNDS

We announced Bonus Declarations for our United Kingdom with-profits policies at the same time as these results. These declarations are a combination of reversionary and terminal bonuses. Reversionary or guaranteed bonuses

once declared are a permanent addition to the policy and are determined each year having regard to our assessment of long-term interest rates. Present levels of guaranteed bonuses are not supported by current interest rates, and looking ahead it is likely that economic policies designed to minimise inflation will persist. On this basis fixed interest rates are likely to move lower rather than higher. We came to the conclusion that reductions in reversionary bonuses are not only inevitable but that we firmly believe they should come down sooner rather than later. We have therefore decided that it is appropriate to make a reduction this year.

Terminal bonuses are valid for up to one year only and apply to policies becoming claims by death or maturity during that year. They are designed to reflect the performance of our property and equity investments which can of course fluctuate in value. Despite the sharp fall in investment values during 1990 the strength of our funds has enabled us to maintain the amounts payable to endowment assurance and other participating policyholders who have held their policies longest, although some reductions have been made at shorter terms. The total cost of bonuses allocated to our with-profits policyholders was £1,574 million which compares with £1,499 million in 1989.

As well as being of considerable benefit to our with-profits policyholders the strength of our long-term funds confers great advantage on our shareholders. However, this value is not adequately reflected in our accounts and

CHIEF EXECUTIVE'S REVIEW

(continued)

consideration of how best to achieve an improvement has been debated by the actuarial and accounting professions over many years. During 1990, with the Association of British Insurers, we took a lead in proposing a more meaningful and valuable way for the industry to present its results. These proposals are now under active consideration within the industry. During 1991 we expect an industry wide position to be proposed and adopted and we then envisage reporting on the new basis in respect of 1991. We are confident that the new proposals will help dispel some of the mists which have surrounded life assurance accounting until now.

UNITED KINGDOM STRONGHOLD

Our Home Service Division remains our largest and most important United Kingdom

business. I am optimistic that a number of developments within this division will allow it to improve its leading position in the overall life and pensions market.

The most significant of these changes is the initiative to reorganise the structure and operating practices of our staff in the field. Tony Freeman and his management team are aiming to improve the overall performance of our direct sales organisation both to expand the level of business done with our existing customers and to enlarge the number of new customers attracted to Prudential. In simple terms we have embarked on the splitting of the role of our traditional agent into two. Once all the intended

changes have been made we shall have created six thousand Customer Service Representatives whose role will be to attend to all the day-to-day needs of our customers.

Alongside the Customer Service Representatives and working closely with them will be three thousand Financial Consultants, carefully trained to provide comprehensive financial advice and products. Together they will meet the needs of all our customers.

Since the middle of the last century, Prudential has drawn substantial competitive advantage from its ownership of a well organised direct salesforce depending for its success upon providing persistent customer satisfaction rather than relying on exploitative selling techniques. We intend this to continue through the

modernisation which we are now pursuing.

We have also embarked upon a number of initiatives to maximise shorter term opportunities and improve our

longer term competitiveness. For example we are keen to, and determined to, improve "persistency". By this I mean we intend to reduce the numbers of policies surrendered or lapsed, since good persistence is in the interests of both ourselves and our customers.

In the personal pensions market, sales of "rebate only" business created by people opting out of State Earnings-Related Pension Schemes have now levelled off. In total over four and a half million people in the United Kingdom

THROUGHOUT OUR HISTORY
PRUDENTIAL HAS BEEN QUICK TO
EMBRACE NEW TECHNOLOGY IN
THE QUEST TO IMPROVE
EFFICIENCY, IMPROVEMENT IN
PROVIDING AN ACCURATE AND
TIMELY SERVICE WILL ALWAYS BE
AN ENDURING PREOCCUPATION
FOR ALL OUR BUSINESSES.

DEVELOPMENTS IN

MODERN TECHNOLOGY

ARE CONTINUOUSLY

ASSESSED IN TERMS OF

THEIR POTENTIAL TO

IMPROVE OUR

OPERATIONS.

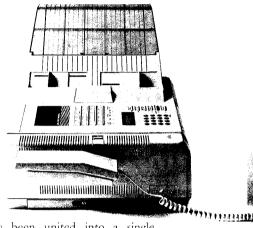
chose to opt out; it is pleasing for us to record that half a million of those are Prudential customers. Due to further legislative simplification a new market opportunity is emerging in the pensions area — that for 'free-standing additional voluntary contributions' (FSAVCs) which are policies that allow the topping up of pensions provisions for those already in a company pension scheme. Twelve million employees in the United Kingdom are in this position, and we believe most would benefit from further provision for their retirement. While some will, and should, opt to top up through their company's own Additional Voluntary Contribution scheme, many will increase benefits by taking the FSAVC route. We are confident that we are particularly well placed to win an important share of this new product opportunity.

DISTRIBUTION DEVELOPMENTS

Despite the very great potential I see for the Home Service Division I am determined also to see the Group become much more effective in selling Prudential's life, pensions and investment products through other major United Kingdom distribution channels.

In pursuit of this ambition, I asked Keith Bedell-Pearce, previously Director of Field Operations and Marketing for the Home Service Division, to become Chief Executive of Prudential Financial Services. This division has full responsibility for the selling and marketing of all Prudential life and savings products through all United Kingdom distribution channels outside the Home Service Division.

As a first step, following a careful review of the previously separate businesses of Prudential Corporate Pensions and Prudential Holborn, the new team has made a number of early organisational changes. Firstly, all broker sales



operations have been united into a single business to provide a very sharp focus on the broker distribution channel. Secondly, the remaining operations of these two divisions have been reorganised into two further distinct units: a life and pensions operation and a unit trust and personal equity plan business. These changes simplify very considerably the areas of overlap which existed previously, eliminating duplication of resource.

In the meantime our attention to the important corporate pensions market is undiminished, with Prudential Corporate Pensions showing growth last year in all its business sectors. However, we have been moving away increasingly from providing a simple corporate pensions service. Rather, we are now offering our customers a compendium of discrete products and services allowing them to choose the combination most appropriate to their particular requirements. In addition this

CHIEF EXECUTIVE'S REVIEW

(continued)

area of the market will benefit from the likely growth of Additional Voluntary Contributions as individuals, encouraged by their employers, become more aware of the need to provide adequately for their retirement.

The overall market for unit trusts during 1990 continued to suffer from subdued investor interest in equity based products and our own range of unit trusts and PEPs was not immune. Though levels of "repurchases" showed a welcome reduction, levels of new sales remained very low.

ESTATE AGENCY DISPOSAL

The most serious problem we faced during 1990 concerned our estate agency operation. The losses we had sustained during 1989 and were expecting to suffer during 1990 demanded that we make an urgent and rigorous review of this business.

It became clear at an early stage that we had to close those branches which were incurring crippling losses and which, our analyses convinced us, were beyond retrieval. Consequently, 175 branches were closed in July. Our continuing review of the remainder of the network led us to the conclusion that the level of investment which would be necessary to put the network back on its feet, and then to improve it, would not bring sufficient benefit to our shareholders to justify such use of their resources. We decided, therefore, that the only option realistically left open to us was to leave the business. In November last year we announced our intention of seeking buyers for the remainder of the network - an unpalatable

but necessary decision.

In retrospect we can now see that this business was inappropriately managed as market conditions became much worse than anything forecast. It also became clear to us that the opportunity for Prudential to cross sell to an estate agency focussed customer base

an estate agency focussed customer base was much less significant than had been contemplated during the original strategic studies. Finally, from bitter experience we were forced to recognise that estate agency is, par excellence, a locally based entrepreneurial business operationally and emotionally unsuited to centralised corporate control.

As this review is written we have found buyers for all but 100 of the

branches remaining after the July closures. I am confident that these will be dealt with perhaps by the time this review is read and that shortly we should make a complete withdrawal in an orderly manner, albeit in a much less buoyant market than existed at the time that the network was constructed. I am confident that the provisions made in the 1990 accounts will be sufficient to meet all the costs which will be incurred during the final closure arrangements.

GROWTH IN AMERICA

At the other end of the corporate scale Jackson National Life, our life assurance subsidiary in the USA, posted another year of substantial growth for the Group. Growth at Jackson rests upon a number of strengths. The company sells its

ABOVE AVERAGE GROWTH IN THE
VALUE OF THE ASSETS UNDER
OUR MANAGEMENT IS
FUNDAMENTAL TO THE SUCCESS
OF ALL PRUDENTIAL'S BUSINESSES.

products through a large independent agency force — presently numbering in excess of 90,000 — serviced by thirteen Jackson regional offices covering 42 states of the USA. Jackson's marketplace requires the company to remain competitive on the quality of its products to the ultimate customer, the level of reward to its salesmen, the quality of its marketing, administration and agent service and finally on the quality and innovation of its product design.

Last year, however, was not trouble free for Jackson. Some part of its product competitiveness stems from the policy of making controlled investment in non-investment grade, sometimes termed "junk" bonds. 1990 proved a difficult year for the non-investment grade market in the USA as the slowing economy put severe pressure on many companies prompting either default or a refinancing of their highly geared positions, to the detriment of the original bondholders. We looked very closely at Jackson's exposures and concluded that we should set up a reserve to cover potential defaults in Jackson's own bond portfolio. Despite this leading to a charge to current year profits, Jackson's profits were unchanged from 1989.

I have devoted a great deal of my own time to Jackson during 1990 and plan to continue to do so in the future. With David Pasant, Jackson's President and Chief Executive Officer, I have agreed a change in reporting lines so that he and I have a direct relationship as seems appropriate for such an important Corporation subsidiary.

CAREFUL RESEARCH AND
ANALYSIS LEADS US TO
LONG-TERM INVESTMENT
DECISIONS AS AN INVESTOR,
RATHER THAN A
SPECULATOR.

INTERNATIONAL PROGRESS

Details of our other overseas businesses are included in the Review of Operations and I will not offer any great detail here. Suffice it to say that under the control of Brian Medhurst, our International Division Managing Director, good progress is being made in many territories.

In Europe we have wholly or majority owned life operations in Italy, Prudential Vita; in Holland, Prudential Leven; and in the Republic of Ireland, Prudential Life of Ireland. All are making progress often in difficult markets. The developments now being seen in insurance legislation in Europe are encouraging and one can now look forward to the day, though still some way off, when the Group can realistically expect to provide products from its United Kingdom based businesses for sale in other member states.

Elsewhere in the world our embryo businesses in Singapore and Hong Kong grow ever lustier. Our introduction of new, younger management teams into these formative markets is producing good results.

By contrast, during 1990, we took action to reduce our international property and casualty business. In the latter half of the year we sold



CHIEF EXECUTIVE'S REVIEW

(continued)

L'Escaut, our Belgian subsidiary, on the view that the prospects for that particular market place seemed poor given local deregulation.

REINSURANCE

A major resource of the Corporation is our reinsurance subsidiary Mercantile and General. During 1990 long-term business showed buoyant growth. Underlying profits from this business increased to £66 million, enhanced by a non-recurrent release of reserves following the transfer of the Canadian business to a new local subsidiary.

General reinsurance business did not escape the ravages of 1990, in particular the storms in North Western Europe. The results were also affected by the need to strengthen reserves for marine business, including £16 million in respect of the Piper Alpha disaster, and provisions established for asbestos related and environmental pollution claims arising under cancelled treaties written many years ago.

Again during 1990, with John Lock and his colleagues we have done a great deal to refine our management information flows to the centre of the Corporation. I am confident that we are now firmly focussed on the critical pulses of the reinsurance business and that as conditions in these markets improve — as the recent renewal season suggests is now occurring — we shall be able to promote a significant recovery in our affairs.

GENERAL INSURANCE LOSSES

As regards our general insurance business in the United Kingdom we have already alluded to the awful results achieved in 1990 and our belief that such results cannot be sustained in the future. We can expect some amelioration of conditions as the underwriting cycle turns up, allowing premium rate increases. However, it is clearly imperative that we also ensure that the way we manage these businesses allows the expectation of acceptable results for our shareholders over time.

Recognising that we operate in a cyclical business which was catastrophically impacted by weather last year we must, however, reassure ourselves that the foundations of our own businesses are soundly constructed.

FUND MANAGEMENT ADVANTAGE

The final core Group business of fund management is ultimately at the heart of all our businesses. The efficient management of the funds gathered by all of our selling and marketing businesses is fundamentally necessary to provide us with long-term competitive advantage. Hugh Jenkins has now run Prudential Portfolio Managers for a little over eighteen months. I am glad to see he is well into his stride.

During the course of 1990 we created PPM America, based in Chicago, and we have recruited a very professional team of fund managers and analysts. This team has taken responsibility for the day-to-day management of Jackson's US\$10 billion portfolio and we are very satisfied with the way the resource is maturing.

SUMMARY

I am conscious of the length of this report and I am equally conscious of the many important

facets of our businesses and our operating environment which I have not mentioned. Nevertheless, I was anxious to give you my insights into the condition of our core businesses. I should like to conclude by mentioning the central resources I control with Michael Lawrence, the Group Finance Director, and Peter Nowell, the Group Chief Actuary designate. During 1990 in particular the central team devoted significant time and attention to creating an environment of key performance indicators agreed with all our management teams and by which their achievements will be measured and rewarded. We believe the system will allow well-informed central control and challenge which stops short of bureaucracy and intrusion. We are confident that we have made substantial progress towards the construction of a powerful but sensitive control operation.

We are determined that two principles will guide our actions. Firstly, we shall take no major business decisions without the most professional and rigorous analysis we can muster. Secondly, our analysis will be undertaken by central and divisional teams of the highest calibre.

At the beginning of my Review I stated that 1990 had been a difficult year. For me, it was also a rewarding one. While I spent much time in London I have also met a very large number of our senior managers from all around the world and I am confident that we are equipped with a management team which augurs well for our future. Most particularly I am confident that all my senior colleagues, whilst recognising their

responsibilities also to our policyholders, customers and employees, are fully aware of their obligations to manage their affairs so as to create value for our shareholders.

MgNeimand.

MICK NEWMARCH 19 APRIL 1991

		•



1991 will see considerable development at Prudential Financial Services. Keith Bedell-Pearce (right) has recently been promoted to Chief Executive, and has been joined by Trevor Pullen (left) as Operations Director.

As the division for both Prudential Holborn and Prudential Corporate Pen-

sions. Prudential Financial
Services will become the focus
for all distribution in the
United Kingdom, other than
through the Home Service
sales force. We recognise the
need to build and be effective
through all methods of
distribution to the financial
services market.



	•	



Prudential Corporation Group Finance Director Michael Lawrence has played a significant role during the year in developing the Corporation's central control mechanisms, Also, as Chairman of the $Association\ of British Insurers$ steering group on life profit reporting, he has been instrumental in industry moves towards a more true and fair view of the emergence of shareholders' profit over the lifetime of life assurance contracts.

REVIEW OF OPERATIONS

Total premiums from our core life assurance and pensions businesses rose 10 per cent to £5,280 million, exceeding the £5 billion mark for the first time. The underlying growth was 21 per cent in original currency terms. Increases were attained in all our major territories and worldwide, new annual premiums rose five per cent to £663 million, and single premiums 11 per cent to £2,618 million.

Long-term profits show an increase to £367 million. United Kingdom long-term profits rose to £244 million, reflecting the continued growth of the life fund. In America, Jackson National Life maintained its profitability in a difficult market. Long-term business profits from our reinsurance subsidiary Mercantile and General increased to £66 million.

In the difficult general insurance market, worldwide premiums of £1,155 million were the same as 1989. Downward pressures on rates restricted growth on existing business and limited the acquisition of new business.

The worldwide underwriting loss of £318 million includes a net charge of £89 million for the cost of the storms across North Western Europe in January and February. In the United Kingdom, there has been strong competition on rates and poor claims experience in a number of areas, including subsidence, fire and theft claims. The need to increase claims reserves has caused a deterioration in the general insurance result of Mercantile and General.

We have been considering how best to ensure that we improve our overall general insurance performance. Various actions have already been taken, for example a number of significant price increases have been implemented both during the year and early in 1991; other remedial actions are being taken.

These accounts reflect the full cost of the decision made during 1990 to withdraw from the estate agency business. We have incurred trading losses of £34 million together with £41 million of run-off and closure costs. We expect no further charges to future profits in this respect.

Shareholders' other income includes the investment return on shareholders' funds. A reorganisation of the equity investments in our shareholders' portfolio resulted in realised gains of £36 million.

The tax charge for the year appears very high in relation to the profit on ordinary activities before tax, when compared with last year. This has happened because for United Kingdom tax purposes Prudential is two very different businesses, which are taxed completely separately. Our long-term businesses have made profits and our profit and loss account includes tax at normal rates on these profits; losses on our general insurance and estate agency businesses cannot be set fully against the long-term profits, to reduce the overall tax charge.

In addition to the trading profit, an extraordinary profit of £33 million was made, comprising a profit of £86 million from the sale of our Belgian subsidiary L'Escaut, less the closure costs of the estate agency business already mentioned and some overseas insurance agencies, together totalling £53 million.

UNITED KINGDOM

LONG-TERM BUSINESS

Total revenue premiums from our United Kingdom long-term business increased by 14 per cent to £2,402 million. Profits rose to £244 million from £241 million last year.

During the year there was a significant downturn in the United Kingdom economy which restricted the level of discretionary

REVIEW OF OPERATIONS

(continued)

spending power available in the markets in which we operate. In addition, the continuing depressed state of the housing market hindered the sale of mortgage-related endowment products.

Despite these adverse conditions we achieved a four per cent increase in total new annual premiums to £339 million, with total single premiums increasing 19 per cent to £926 million.

Sales of annual premium personal pensions reduced by £5 million to £134 million. This follows a period of very strong sales resulting from changes in legislation in 1988, following which it was inevitable that there should eventually be a slight slow down. However, we remain market leader in this very important segment of our business with 12 per cent of the market.

Annual premium assurances include our mortgage-related low cost endowments, other endowment savings products and all of our pure life assurance policies. Sales of these products increased from £137 million to £162 million largely as a result of a successful marketing campaign, Savings 2000, to sell ten year endowments to take advantage of the fact that they would mature at the turn of the century. In total, sales of savings endowments rose from £31 million to £57 million. Sales of our mortgage-related endowment held up well in the prevailing housing market conditions, reducing only slightly to £32 million from £33 million last year.

Sales of Industrial Branch policies, those policies for which premiums are collected four weekly by personal visits to the policyholder, continue to provide a significant steady source of income, amounting to £65 million, the same as in 1989

Single premium pensions of £405 million were 50 per cent up on 1989, and include £272 million of government rebates for individuals contracting out of the State Earnings-Related Pension Scheme. Rebates include £74 million from customers signing contracts for the first time in 1990. This represented a 19 per cent share of the market for non-linked contracts for this type of business.

Other single premium pension sales include

£90 million for policies sold by Prudential Holborn, a significant improvement over £40 million last year.

Lack of investor confidence in the stockmarkets during the second half of the year restricted sales of linked corporate pensions business, but this was offset by increases

in single premium annuities.

Bonus declarations for our United Kingdom with-profits policies were announced at the same time as these results and although some policy proceeds have reduced, the size of the life fund has continued to increase. This means that the total bonuses allocated over all policies have increased over last year, with a consequent increase in shareholder profits. Profits from our main with-profits fund rose seven per cent to £139 million while Industrial business provided a further £76 million.

GENERAL INSURANCE

A loss of £109 million was incurred by our United Kingdom general insurance operations on premiums of £537 million.

Both personal and commercial lines of business suffered weather-related losses, incurring total costs of £30 million for subsidence and £59 million for the storms in January and February. The severity of these storms can best be demonstrated by the fact that

THE TEA CAUDY HAS BEEN THE
TRADITIONAL HOME FOR
SAVINGS.

in excess of 125,000 claims were paid. These cost a total of £94 million, against which we were able to reclaim £35 million from reinsurance policies which we hold specifically to cover such incidents.

Competition was intense in commercial lines with rates insufficient to counter the effect of increased claims. The cost of fire claims was high but was in line with industry experience. The worst ever fire damage losses since records began were reported by the Association of British Insurers in 1990. Industry wide, claims of over £1 billion were more than a quarter up on 1989 figures.

Unacceptable levels of loss were incurred on a number of large fleets of vehicles, and we have reduced our exposure to this type of business.

Conditions in the United Kingdom commercial property market worsened during the year, which caused a number of claims to be made under mortgage protection policies. This is not a significant part of our general insurance portfolio, but we consider it necessary to provide £12 million against potential claims.

We have also looked closely at our private household insurance and decided to simplify considerably the types of policy we sell. Our new product has proved very successful in its test launch areas, and we expect significant benefits from it in the future.

In order to improve the performance of our general insurance business, we raised most personal and some commercial rates during the year and made further increases at the beginning of 1991. Recent rate increases in the market as a whole represent encouraging signs that the bottom of the cycle may have been reached.

OTHER TRADING ACTIVITIES

Profits from our investment management

division fell by £9 million to £7 million, as falling stock markets reduced the value of funds under management on which fees are earned; also our property investment operations were restructured at a cost of £5 million. The division opened an office in Chicago during the year to take over the management of Jackson's investment portfolio. Set up costs reduced profits by £1 million.

During the year, two new unit trusts were launched — Cash Haven trust and the Pacific Markets trust — and the range of options available to investors in personal equity plans (PEPs) was widened. Sales of unit trusts suffered in line with the entire unit trust industry. PEPs sales, boosted by the increased product range and legislative changes, increased to £18 million from £2 million in 1989. The fall in markets following the beginning of the Gulf crisis further affected investor confidence which was already proving very slow to return after the 1987 market crash. A loss of £1 million was made against the £2 million profit in 1989 on the combined unit trust and PEP business.

The losses incurred by the estate agency business from normal trading activities prior to the announcement of branch closures or sales have been included within profit on ordinary

GENERATIONS OF SAVERS HAVE,
HOWEVER, RECOGNISED THE LIFE
ASSURANCE CONTRACT AS A FAR
BETTER MEANS TO PROVIDE FOR
THE LONGER TERM. IT GIVES
ACCESS TO THE BENEFITS OF
COLLECTIVE INVESTMENT FOR
MILLIONS OF PEOPLE.



REVIEW OF OPERATIONS

(continued)

activities and amount to $\mathcal{L}34$ million. Losses since the announcement in mid-November of the decision to sell the business, together with closure costs and sale expenses, have been treated as an extraordinary charge. In total these amount to $\mathcal{L}41$ million.

INTERNATIONAL

LONG-TERM BUSINESS

Total revenue premiums from our International long-term businesses rose by four per cent to £2,365 million. The underlying premium growth in original currencies of 24 per cent is masked by the relative strength of sterling during the year. Profit totalled £57 million in 1990, broadly in line with 1989 in underlying currencies.

In America, Jackson National Life has continued its impressive sales growth, reflecting the maintenance of its competitive position and the expansion of its agency network. A further three new regional offices were opened during the year and Jackson is now operating in 42 states of the 48 in which it is licensed. Total premiums of US\$2,844 million are 35 per cent above those for 1989, although the relative weakness of the dollar during the year reduces this to 12 per cent in sterling terms. Jackson sells mostly annuity and term assurance products, and invests in fixed interest securities on the US bond market to back the policies. It buys bonds in the market with the aim of holding them until maturity, with the average outstanding period to maturity being 6 to 7 years. Because of this aim, Jackson does not trade its bonds widely, and short-term falls in their market value do not have an adverse impact on profits. However, if the company issuing a bond goes into default Jackson may incur a loss, and we now have reserves of US\$235 million in the balance sheet

to cover potential defaults within the portfolio. Profits of US\$53 million are at the same level as last year.

Premiums of C\$664 million in Canada show an 11 per cent increase over 1989 as a result of increased single premium annuity sales but declined by seven per cent after translation into sterling. Profits of C\$15 million were five per cent below last year.



IN EARLIER TIMES, THE
PRUDENTIAL ASSURANCE
COMPANY AGENTS COLLECTED
PREMIUMS IN CASH IN STOUT
LEATHER BAGS.

Strong sales in Australia of a new unit-linked bond and competitive rates on non-linked group schemes contributed to an increase in revenue premiums of 22 per cent to A\$932 million. Profits increased 21 per cent in dollar terms to A\$38 million largely through growth in the amount of business in force in the with-profits fund.

Single premiums in Ireland, where much of the income is in unit-linked bonds, were badly affected by falling investor confidence throughout the year and particularly during the Gulf crisis, and as a result revenue premiums fell by 35 per cent to £62 million and profits fell by 18 per cent to £4 million.

Prudential Leven in Holland saw premiums rise by 36 per cent to £37 million, and Prudential Vita in Italy almost doubled its premiums to £11 million. In the Far East the combined premiums of the Singapore and Hong

Kong operations rose 24 per cent to *C*48 million.
GENERAL INSURANCE

Total gross written premiums from our International businesses of £314 million represent a nine per cent fall against last year, accounted for by the strength of sterling and the sale of our Belgian subsidiary £Escaut in September. In Canada, our largest overseas operation, premiums rose five per cent in local currency. Growth has been limited, as competitors seeking to increase market share have been slow to follow our rate increases and we have not sought to acquire new business at potentially uneconomic rates.

During the year a review was carried out into the profitability of some of our overseas general insurance operations. It was decided that overcapacity and state legislation in the Belgian market meant that it was unlikely that L'Escaut would ever be able to make significant profits for the Corporation, and that it should therefore be sold. The French insurer AGF purchased L'Escaut. For similar reasons, it was decided to close some of our smaller overseas agencies. L'Escaut was sold for \$C156\$ million, and the profit of \$C86\$ million together with the agency closure costs are shown within extraordinary items.

The total ordinary trading loss for the year of £16 million is accounted for by losses incurred by L'Escaut prior to its sale, and by the

THE LEATHER BAGS HAVE LONG
SINCE BEEN REPLACED BY MORE
APPROPRIATE METHODS. THE
LATEST ELECTRONIC COLLECTING
BOOK SPEEDS OPERATIONS AND
IMPROVES EFFICIENCY.



London Market operations. Both were significantly affected by the early year storms, which cost $\mathcal{L}12$ million. Canada's result improved over 1989, largely as a result of mild winter weather, despite an increase in claims provisions of $\mathcal{L}3$ million as a result of new taxes.

REINSURANCE

LONG-TERM BUSINESS

Gross revenue premiums increased by 21 per cent to £514 million (36 per cent in underlying currencies). Good growth has been achieved in our life business, and there has also been a further significant increase in medical expenses business in the US.

A large amount of our North American business was written through the Canadian branch of Mercantile and General United Kingdom. The nature of this business was such that the emergence of profit had been restricted because of the need to maintain reserves on a United Kingdom statutory basis. However, following the transfer of the Canadian business of the branch to a new local subsidiary there has been a non-recurrent release from reserves in 1990 which is included in the profit of £66 million.

The 1989 profit of £51 million included a release of reserves following a reassessment of the level of reserves held against potential AIDS claims.

GENERAL INSURANCE


Gross written premiums show a five per cent reduction to £304 million, but there was a nine per cent increase in underlying currencies.

The trading loss for the year of £60 million reflects a £22 million deterioration in the underwriting result to £110 million and a £10 million fall in investment return. The storms in January and February cost a net £18 million, after

REVIEW OF OPERATIONS

(continued)

transferring £8 million from the catastrophe reserve. In addition, we have added £49 million to



our reserves in respect of prior year claims in the light of further information. These include asbestos related claims, pollution and Piper Alpha.

FINANCIAL POSITION

The financial position of the Group has been affected by the fall in stockmarket values during the year and the lower earnings. Funds under management at the year end totalled £43 billion compared to £47 billion last year. The general insurance solvency margin of the Prudential Assurance Group was 45 per cent (1989 65 per cent) and of the Mercantile and General Group, 64 per cent (1989 101 per cent). Total shareholders' funds were £503 million at the year end, but have since benefited as world stockmarkets have risen. Interest payments on shareholder borrowings were covered 8.5 times by profit before interest. Corporate expenditure was held at approximately the same level as 1989, as the benefits of making all service areas within the Group into profit centres charging market rates for their services began to be felt.

During the year we have made use of commercial paper borrowings to provide a flexible source of finance and reduce the cost of borrowings, and, as part of this programme, have repurchased the remaining £47 million of the Group's sterling floating rate note debt.

PREPARATION OF ANY FINANCIAL

ANALYSIS OF OUR BUSINESS USED

TO BE A TIME CONSUMING

AFFAIR, AIDED ONLY BY

MECHANICAL CALCULATING

MACHINES.

THE POWER OF MODERN

COMPUTING IS NOW ALLOWING

CONSIDERABLE IMPROVEMENTS IN

TERMS OF ANALYSIS AND

FINANCIAL REPORTING.



DIRECTORS

SIR BRIAN CORBY FIA

Chairman

(AGE 61) A director since 1983. Chairman since 1990. Former Group Chief Executive. Director of the Bank of England. President of the Confederation of British Industry. Chairman of the South Bank Board. Former Chairman of the Association of British Insurers.

SIR TREVOR HOLDSWORTH FCA

Deputy Chairman

(AGE 63) A director since 1986 and Deputy Chairman since 1988. Chairman of Allied Colloids and National Power. Former Chairman of GKN. Former President of the Confederation of British Industry.

SIR ALEX JARRATT CB

Deputy Chairman

(AGE 67) A director since 1985 and Deputy Chairman since 1987. Chairman of Smiths Industries. Deputy Chairman of Midland Bank. Director of ICI.

MICHAEL NEWMARCH

Group Chief Executive

(AGE 52) An executive director since 1985. Group Chief Executive since 1990.

MICHAEL ABRAHAMS MBE

(AGE 53) A director since 1984. Director of John Waddington, Dalepak and Drummonds. Former Deputy Chairman of John Crowther Group.

RONALD ARTUS CBE FSIA

(AGE 59) A director since 1984. Former Group Chief Investment Manager. Director of Celltech, Electrocomponents and General Electric Company.

MARY BAKER

(AGE 54) A director since 1988. Director of Avon Cosmetics and Barclays. Former Chairman of the London Tourist Board.

THE RT HON LORD BUTTERFIELD OBE DM FRCP

(AGE 71) A director since 1981. Chairman of the Croucher Foundation (Hong Kong). Former Regius Professor of Physic, University of Cambridge. Former Master of Downing College. Vice-Chancellor of Cambridge University from 1983 to 1985.

SIR RONALD DEARING CB

(AGE 60) A director since 1987. Chairman of Northern Development Company. Chairman of The Polytechnics and Colleges Funding Council. Chairman of the Financial Reporting Council. Director of British Coal. Former Chairman of Post Office Corporation.

ANTHONY FREEMAN FCA FCMA

(AGE 53) An executive director since 1985. Director of LAUTRO.

THE HON SIR VICTOR GARLAND KBE FCA

(AGE 56) A director since 1984. Member of the Australian Federal Parliament from 1969 to 1981, holding various ministerial posts. High Commissioner for Australia in the UK from 1981 to 1983. Director of a number of investment trusts. Vice Chairman of the South Bank Board.

THE RT HON LORD HUNT OF TANWORTH GCB

(AGE 71) A director since 1980. Chairman from 1985 to 1990 and Deputy Chairman from 1982 to 1985. Secretary of the Cabinet from 1973 to 1979. Chairman of Banque Nationale de Paris plc.

HUGH JENKINS FRICS FPMI

(AGE 57) An executive director since 1989.

MICHAEL LAWRENCE FCA

(AGE 47) An executive director since 1988.

JOHN LOCK FCII

(AGE 60) An executive director since 1988.

BRIAN MEDHURST FIA

(AGE 56) An executive director since 1985.

PETER MOODY CBE FIA

(AGE 72) A director since 1981 and Deputy Chairman from 1984 to 1988. Chairman of Prudential Staff Pensions. Former Joint Secretary and Group Chief Investment Manager. Director of Laird Group. Former President of the Institute of Actuaries.

JULIUS NEAVE CBE IP DL

(AGE 71) A director since 1982. Former Managing Director, Mercantile and General Reinsurance. Past President of the Geneva Association, past President of the Chartered Insurance Institute and former Chairman of the Reinsurance Offices Association.

THE RT HON JAMES RAMSDEN

(AGE 67) A director since 1972 and Deputy Chairman from 1976 to 1982. Member of Parliament from 1954 to 1974, holding various ministerial posts. Chairman of the London Clinic.

COLIN SOUTHGATE

(AGE 52) A director since 1989. Chairman and Chief Executive of Thorn EMI. Director of Lucas Industries, PowerGen and the Bank of England. Vice Chairman of the South Bank Board.

DIRECTORS' REPORT

for the year ended 31 December 1990

PRINCIPAL ACTIVITY AND BUSINESS REVIEW

Prudential Corporation plc is the Group holding company and the principal activity of its subsidiary undertakings is the provision of financial services, including the transaction of insurance and reinsurance business of all classes in the United Kingdom and overseas. Particulars of principal subsidiary undertakings are given on page 45.

Since the year end the Group has disposed of certain of its estate agency operations. The Group's business is reviewed in the Chairman's Statement on pages 4 to 6, the Chief Executive's Review on pages 9 to 15 and the Review of Operations on pages 23 to 28.

ACCOUNTS

The consolidated balance sheet on page 34 shows the state of affairs of the Group at 31 December 1990. The Company's balance sheet appears on page 35 and the consolidated profit and loss account on page 33. There is a five year review of the Group on pages 48 and 49.

DIRECTORS

The present directors are shown on page 29.

Mr F G Wood retired on 30 May 1990.

The directors retiring by rotation at the Annual General Meeting are Mrs M E Baker, Mr J A Freeman, Sir Alex Jarratt, Mr M J Lawrence and Mr B Medhurst. They offer themselves for re-election. Sir Ronald Dearing also retires by rotation but does not offer himself for re-election. Mr P E Moody and Mr J E Ramsden retire at the Annual General Meeting.

The service contracts of Mr J A Freeman, Mr M J Lawrence and Mr B Medhurst are not for a fixed period but are terminable on not less than three years' prior written notice given by the employer.

A statement of directors' interests is set out on page 47.

DIVIDENDS

The directors have declared a final dividend for 1990 of 6.8 pence per share payable on 29 May 1991 to shareholders on the register at the close of business on 11 April 1991. The dividend for the year, including the interim dividend of 3.5 pence per share paid in 1990, amounts to 10.3 pence per share compared with 9.2 pence per share for 1989. The total cost of dividends for 1990 was £191.8 million requiring a transfer of £41.9 million from retained profit.

EMPLOYEES

The following information is given in respect of employees of the Group in the United Kingdom only. The policy towards employees overseas is the same but the practical application of the policy varies according to local requirements.

Number of Employees

The average number of persons employed by the Group in the United Kingdom in each week of 1990 was 29,757 and their total remuneration was £543.1 million.

Equal Opportunity

Group policy is to recruit, develop and employ staff on the basis of the suitability of their qualifications and experience to the work to be performed, regardless of sex, marital status, creed, race, nationality or disability. Full consideration is given to continuing the employment of staff who become disabled and to providing training and career development opportunities to disabled employees.

During 1990, this policy was furthered by initiatives including targeted advertising intended to attract more women and ethnic minorities into the field sales force; the introduction of job sharing; production of a staff maternity booklet and measures designed to ease the return to work of women who have been away from paid employment for some time.

Employee Involvement

Arrangements continued in 1990 to communicate with employees on issues which concern them, and to develop channels through which employees' views can be sought, including the further use of employee attitude surveys. The introduction of new working arrangements and technology to support Home Service Field Operations involved particular use of communication groups to ensure staff involvement. For the eighth year running employees were invited to participate in the Prudential Savings-Related Share Option Scheme. The board of the trustee company of the Prudential Staff Pension Scheme has directors elected by the members of the scheme.

COMMUNITY SUPPORT

During the year the Company and its subsidiary undertakings made direct charitable donations of £1,002,000 in the United Kingdom and £197,000 overseas.

Some 300 community organisations in the United Kingdom, concerned with a variety of issues including medical research and health care, education, training and employment, and social issues such as AIDS, homelessness and child abuse, benefited from central support. A substantial number received more modest donations through the divisional office network.

During the year, 15 members of staff participated in the secondment programme, which represented a further contribution of £305,000 to charitable projects.

AUDITORS

The Company's auditors, Coopers & Lybrand Deloitte, will retire at the conclusion of the Annual General Meeting.

A resolution proposing the appointment of Price Waterhouse as auditors to the Company will be put to the Annual General Meeting.

ANNUAL GENERAL MEETING - SPECIAL BUSINESS

The authority given to the directors in May 1986 to allot the unissued share capital of the Company up to a nominal amount of £44,678,121 expires on the date of the forthcoming Annual General Meeting. The board recommends that this authority be renewed for a further five years and an ordinary resolution will be proposed to authorise the board to allot the unissued share capital up to a maximum nominal amount of £26,811,095 during this period.

SHAREHOLDERS

The number of registered shareholders at 31 December 1990 was 63,198 (60,662). As far as the directors were aware, at 5 April 1991 no person had a shareholding of three per cent or more of the share capital of the Company.

An analysis of shareholdings in the Company at 31 December is given below:

	1990 %	1989 %
Banks and other		
nominee companies	55.8	54.0
Insurance companies	15.2	16.2
Pension funds	9.9	11.0
Investment trusts and unit trusts	0.6	0.6
Other corporations	5.2	4.0
Individuals	13.3	14.2
	100.0	100.0

CLOSE COMPANY PROVISIONS

The close company-provisions of the Income and Corporation Taxes Act 1988 do not apply to the Company.

By order of the board of directors

P R Rawson Secretary

19 April 1991

NOTICE OF MEETING

Prudential Corporation Public Limited Company. Incorporated and Registered in England and Wales. Registered number 1397169.

Notice is hereby given that the Annual General Meeting of the Company will be held at the Plaisterers Hall, 1 London Wall, London EC2Y 5JU on Wednesday 29 May 1991 at 11.30 am for the following purposes:

ORDINARY BUSINESS

- 1. To receive and consider the Directors' Report and the Accounts for the year ended 31 December 1990.
- 2. To re-elect as directors, Mrs M E Baker, Mr J A Freeman, Sir Alex Jarratt, Mr M J Lawrence, and Mr B Medhurst.
- 3. To appoint auditors.

To transact any other business proper to be transacted at the said meeting not being special business.

In connection with the appointment of auditors, special notice has been given to the Company, pursuant to the Companies Act 1985, that a resolution will be moved proposing the appointment of Price Waterhouse as auditors to the Company in place of the retiring auditors Coopers & Lybrand Deloitte.

SPECIAL BUSINESS

Ordinary Resolution

THAT the directors be and they are hereby generally and unconditionally authorised to exercise the power of the Company to allot relevant securities (within the meaning of Section 80 of the Companies Act 1985) up to an aggregate nominal amount of £26,811,095 and this authority shall (unless previously revoked or renewed) expire five years after the date of the passing of this resolution and by such authority the directors may make offers or agreements which would or might require the allotment of relevant securities after the expiry of such period.

By order of the board of directors

P R Rawson Secretary 1 Stephen Street, London W1P 2AP

2 May 1991

Members' attention is drawn to the form of proxy accompanying this notice. A member entitled to attend and vote at the meeting is entitled to appoint a proxy or proxies to attend and, on a poll, vote instead of him; a proxy need not be a member of the Company.

The register of directors' interests kept under the Companies Act 1985 will be available for inspection at the meeting. Copies of the service contracts of executive directors (which are not expiring or determinable without compensation within one year) will be available for inspection at the transfer office of the Company, 1 Stephen Street, London W1P 2AP, during business hours on any weekday (excluding Saturdays and bank holidays) from the date of this notice until the date of the meeting and will be available for inspection at the Plaisterers Hall for 30 minutes prior to, and at, the meeting.

FINANCIAL CALENDAR

Payment of 1990 final dividend	29 May 1991
Annual General Meeting	29 M ay 1991
Announcement of 1991 interim results	11 September 1991
Payment of 1991 interim dividend	28 November 1991
Announcement of 1991 full year results	24 March 1992

CONSOLIDATED PROFIT AND LOSS ACCOUNT

year ended 31 December 1990

	Note	1990 £m	1989 £ m
PROFIT/(LOSS) BEFORE TAX FROM			
Long-term business	1	367.1	358.9
General insurance	2	(185.0)	(8.6)
Estate agency		(33.7)	(48.9)
Shareholders' other income	3	95.4	84.1
PROFIT ON ORDINARY ACTIVITIES BEFORE TAX		243.8	385.5
Tax	4	(132.5)	(110.2)
Minority interests		(0.1)	(0.4)
PROFIT ON ORDINARY ACTIVITIES AFTER TAX		111.2	274.9
EXTRAORDINARY ITEMS	5	32.8	
PROFIT ATTRIBUTABLE TO SHAREHOLDERS			
AFTER EXTRAORDINARY ITEMS		144.0	274.9
TRANSFER FROM/(TO) REVALUATION RESERVE	6	5.9	(28.5)
DIVIDENDS		(191.8)	(170.0)
TRANSFER (FROM)/TO RETAINED PROFIT	6	(41.9)	76.4

EARNINGS PER SHARE		
Based on earnings of £111.2m (£274.9m) and		
1,855.7m (1,846.6m) shares	6.0p	14.9p

CONSOLIDATED BALANCE SHEET

31 December 1990

	Note	1990 £m	1989 £ m
INVESTMENTS			
Ordinary shares		14,050.5	16,195.6
Properties		5,169.8	6,022.6
British Government securities		2,232.3	2,345.2
Other fixed income securities		9,727.4	9,305.7
Mortgages and loans		1,270.1	1,676.4
Short-term deposits		1,828.1	1,761.3
		34,278.2	37,306.8
OTHER ASSETS			
Fixed assets		137.5	132.8
Tax recoverable		422.9	118.3
Debtors		1,446.4	1,395.1
Bank balances and cash		262.1	153.9
		2,268.9	1,800.1
TOTAL ASSETS		36,547.1	39,106.9
Less liabilities			
Outstanding claims		690.6	673.5
Bank loans and overdrafts		326.9	238.8
Other borrowings		469.0	587.2
Tax		116.7	62.9
Deferred tax	4	8.8	3.3
Final dividend		126.6	112.9
Other creditors		826.6	756.2
		2,565.2	2,434.8
TOTAL ASSETS LESS LIABILITIES		33,981.9	36,672.1
Les insurance funds and reserves			
Long-term business		32,486.7	34,823.2
General insurance		988.0	1,034.0
		33,474.7	35,857.2
		507.2	814.9
Less minority interests		4.2	1.3
		503.0	813.6
SHAREHOLDERS' CAPITAL AND RESERVES		02.4	~
Share capital	11	93.1	92.6
Share premium	11	65.3	52.0
Reserves	6	344.6	669.0
		503.0	813.6

BALANCE SHEET OF THE COMPANY

31 December 1990

	Note	1990 £m	1989 £ m
FIXED ASSETS			
INVESTMENTS			
Shares in subsidiary undertakings	17	226.2	271.2
Loans to subsidiary undertakings	17	573.2	534.6
		799.4	805.8
CURRENT ASSETS			
DEBTORS			
Amounts owed by subsidiary undertakings		152.8	190.8
Other debtors		3.2	1.1
BANK BALANCES AND CASH		29.7	_
		185.7	191.9
Less liabilities: amounts falling due			
WITHIN ONE YEAR			
Bank loans and overdrafts	9	2.1	41.8
Tax		_	5.0
Deferred tax		_	5.1
Amounts owed to subsidiary undertakings		200.2	48.9
Final dividend		126.6	112.9
Other creditors		7.5	1.2
		336.4	214.9
NET CURRENT LIABILITIES		(150.7)	(23.0)
TOTAL ASSETS LESS CURRENT LIABILITIES	,,,,,,,,,,,,,,,,,,,,,,,,,,,,,,,,,,,,,,	648.7	782.8
Lew liabilities: amounts falling due after more than one year			
Amounts owed to subsidiary undertakings		325.3	363.9
Other borrowings	9	_	47.0
		323.4	371.9
CAPITAL AND RESERVES			
Share capital	11	93.1	92.6
Share premium	11	65.3	52.0
Reserves	6	165.0	227.3
		323.4	371.9

The accounts on pages 33 to 47 were approved by the board of directors on 19 April 1991.

Sir Brian Corby, Chairman

M G Newmarch, Chief Executive

SHAREHOLDERS' SOURCE AND APPLICATION OF FUNDS

year ended 31 December 1990

	1990 £m	1989 £ m
MOVEMENTS IN SHAREHOLDERS' CAPITAL AND RESERVES		
Profit attributable to shareholders after extraordinary items	144.0	274.9
Current year investment (losses)/gains	(188.4)	187.1
Averaged gains transfers	(24.6)	(61.8)
Other reserve movements	(63.6)	(41.2)
Issues of shares	13.8	16.3
Dividends†	(191.8)	(170.0)
	(310.6)	205.3
MOVEMENTS IN NET ASSETS		A112.1
INVESTMENTS		
Net cash invested	(33.4)	(68.2)
Realised and unrealised investment (losses)/gains: insurance companies	(101.1)	163.5
non-insurance companies	(36.9)	46.1
Exchange translation and other movements	(154.3)	64.2
	(325.7)	205.6
GENERAL INSURANCE FUND AND PROVISIONS		
General insurance fund	46.0	(159.1)
Outstanding claims	(18.5)	(132.4)
	27.5	(291.5)
OTHER ASSETS/LIABILITIES		
Fixed assets	(1.4)	26.0
Debtors	52.9	134.4
Net tax recoverable	74.7	18.8
Other borrowings	(49.9)	14.0
Other creditors	(106.2)	41.2
Minority interests	(2.9)	1.0
	(32.8)	235.4
NET LIQUID FUNDS		
Bank balances and cash	24.8	52.5
Bank loans and overdrafts	(4.4)	3.3
	20.4	55.8
	(310.6)	205.3
SHAREHOLDERS' CAPITAL AND RESERVES		
Shareholders' capital and reserves at beginning of year	813.6	608.3
Movement for year (see above)	(310.6)	205.3
Shareholders' capital and reserves at end of year	503.0	813.6

[†] Dividends paid in the year totalled £178.1m (£155.0m). The figure shown in the statement is the amount provided in the accounts for the current year's dividends.

ACCOUNTING POLICIES

(A) DISCLOSURE REQUIREMENTS

The consolidated accounts are prepared in accordance with the provisions of section 255 of, and Schedule 9 to, the Companies Act 1985 which cover the disclosures applicable to insurance companies. The accounts are prepared in accordance with applicable accounting standards and with the statement of recommended practice issued by the Association of British Insurers. The balance sheet of the Company is prepared in accordance with the provisions of Schedule 4 to the Companies Act 1985, which apply to companies generally. The Company has taken advantage of the exemption under section 230 of the Companies Act 1985 from presenting its own profit and loss account.

(B) BASIS OF CONSOLIDATION

The Group accounts incorporate the assets, liabilities and results of the Company and all its significant subsidiary undertakings.

The results of subsidiary undertakings acquired or disposed of are normally brought into the accounts from the date of acquisition or up to the date of disposal.

(C) LONG-TERM BUSINESS

Premiums and annuity considerations are accounted for when due, except for unit-linked business where premiums are accounted for when the liabilities arising from those premiums are created.

Maturity claims are accounted for on the policy maturity date. Annuities are accounted for when the annuity becomes due for payment. Surrenders are accounted for when paid. Death claims and all other claims are accounted for when notified.

Tax on long-term business activities is charged to the long-term business funds.

Long-term profits are allocated from surpluses determined as the result of annual actuarial valuations. For non-linked business, the amount of surplus allocated to shareholders is determined by the directors of the companies concerned in accordance with the Articles of Association. For linked and long-term accident and disability business the whole of the surplus arising is allocated to shareholders.

The transfer of shareholders' profit from the long-term business revenue account to the profit and loss account is grossed up by attributable tax.

(D) GENERAL INSURANCE

(i) Underwriting results

The underwriting results of general insurance are determined on an annual basis, except that:

- Fire and accident proportional reinsurance business is dealt with mainly on a deferred annual basis.
- Marine and aviation business and accident non-proportional reinsurance business are dealt with mainly on a three
 year funded basis.
- Fire non-proportional reinsurance business is dealt with on a funded basis, profits being recognised after one to three
 years.

For business dealt with on an annual basis, premiums written are accounted for in the year in which the risks are assumed. The unearned proportion of the premiums and acquisition costs incurred in writing business relating to periods of risk beyond the financial year end are deferred to subsequent accounting periods. Claims comprise the settlement and handling costs of paid and outstanding claims arising from events occurring in the year and adjustments to prior years' claims provisions.

For all funded business and business dealt with on a deferred annual basis, premiums and claims are recorded in the accounting period in which they are notified.

(ii) Insurance provisions

For business dealt with on an annual basis, unearned premiums are calculated mainly on a proportional basis having regard to the premiums in force each month. The proportion of commission and other acquisition expenses relating to unearned premiums is carried forward as deferred acquisition expenses. For business dealt with on a deferred annual basis, unearned premiums are calculated on the basis of individual contract terms.

Outstanding claims comprise provisions for the settlement and handling costs of all claims incurred up to but not paid at the financial year end whether reported or not.

For all funded business, premiums less claims paid and expenses relating to the open years of account are carried forward and increased if necessary so that the funds for each year are sufficient to meet the estimated costs of all outstanding liabilities, including claims incurred but not reported and the claims expected on unexpired risks.

Provisions are made as necessary for estimated future losses relating to unexpired risks at the financial year end and for underwriting losses expected to arise on open years of account for deferred annual and funded business.

Certain liabilities are discounted to take account of the estimated periods over which premiums are received and claims paid.

ACCOUNTING POLICIES

(continued)

(E) OTHER INCOME

Estate agency income earned on property sales is recognised on the date of exchange of contracts. Initial charges on the sale of unit trusts are credited to income on the associated contract date. Other investment management fee income is recognised on an accruals basis.

(F) TAX

Tax is charged on all profits and income earned to date less reliefs. Provision under the liability method is made for deferred tax arising from timing differences other than those considered likely to continue into the foreseeable future. Deferred tax is not provided on earnings retained overseas and no provision is made for tax which would become payable if investments were realised at the values shown.

(G) INVESTMENTS

(i) Investment income

Investment income is shown after deducting interest payable and directly related investment expenses. Income arising on assets matching general insurance technical reserves is credited to the general insurance revenue account.

(ii) Investment valuations

Listed investments are shown at market value. Properties are shown at open market value as valued by the Group's qualified surveyors or by professional external valuers. Unlisted investments and long-term mortgages and loans are shown at directors' valuation. Short-term loans are shown at par. Shares in subsidiary undertakings are shown at cost less provisions for diminution in value.

(iii) Investment gains and losses

—Long-term business funds

For non-linked business, realised gains and losses and tax thereon are carried to investment reserve. Unrealised gains and losses are carried to revaluation reserve. Transfers are made from time to time between investment reserve and the long-term business revenue account or insurance fund. In the life business funds of certain subsidiary undertakings, transfers are made from revaluation reserve to the revenue account. The amount of any transfer is determined by the directors of the companies concerned.

For linked business, investment gains and losses are dealt with in the revenue account.

– General insurance and shareholders' funds

Insurance company realised and unrealised gains and losses are taken to deferred realised gains reserve and to revaluation reserve respectively. These gains and losses are then averaged over five years and transferred from these reserves to investment return within the revenue account and the profit and loss account. The unrealised element is subsequently transferred to revaluation reserve.

Non-insurance company realised gains and losses are included in shareholders' other income. Unrealised gains and losses are taken to revaluation reserve.

(H) EXCHANGE RATES

Foreign currency revenue transactions, assets and liabilities are translated at rates of exchange ruling at the end of the year, except for certain revenue transactions which are translated at rates of exchange ruling at the dates of the respective transactions. Exchange gains and losses are dealt with mainly in long-term investment reserves and retained profit.

(l) GOODWILL

Goodwill is written off against reserves in the year of acquisition.

(J) FIXED ASSETS AND DEPRECIATION

Major items of capital expenditure on computer equipment, vehicles, furniture and office equipment are capitalised and depreciated by equal annual instalments over their estimated useful lives.

(K) LEASED ASSETS

Assets held under finance leases are capitalised at their fair market value. Commitments under these leases are included within other creditors.

(L) PENSION COSTS

The charge to revenue in respect of employers' contributions to defined benefit schemes is calculated on a basis which spreads the pension costs over the service lives of scheme members. Contributions in respect of defined contribution schemes are charged to revenue when incurred.

	Note	1990 £m	1989 £ 'm
Gross premium income		5,279.9	4,791.2
Lett reassurance		90.0	70.0
Net premium income		5,189.9	4,721.2
Investment income	7	2,284.4	2,063.2
Transfer from investment and revaluation reserves		964.9	1,528.6
(Decrease)/increase in value of investments related to linked business		(561.1)	538.2
		7,878.1	8,851.2
Gross claims and surrenders		3,107.9	2,717.1
Less reassurance		38.1	38.5
Net claims and surrenders		3,069.8	2,678.6
Commission		418.7	399.6
Expenses		662.4	633.3
Tax	4	97.3	161.2
Increase in insurance liability		1,816.7	3,232.0
		6,064.9	7,104.7
Surplus for distribution		1,813.2	1,746.5
Policyholders' bonuses		1,574.2	1,499.4
Shareholders' profit after tax		239.0	247.1
Shareholders' tax	4	128.1	111.8
Transfer to consolidated profit and loss account		367.1	358.9

2 GENERAL INSURANCE REVENUE ACCOUNT

	Note	1990 £ m	1989 £m
Gross premiums written		1,155.0	1,155.0
Less reinsurance		129.5	117.9
Net premiums written		1,025.5	1,037.1
Less increase in insurance liability		70.6	115.3
		954.9	921.8
Gross claims		1,088.4	836.9
Lew reinsurance		220.8	157.4
Net claims		867.6	679.5
Commission		180.9	183.2
Expenses		229.9	216.3
Deferred acquisition expenses		(5.8)	(6.9)
		1,272.6	1,072.1
Underwriting result		(317.7)	(150.3)
Investment return	7	132.7	141.7
Transfer from consolidated profit and loss account		(185.0)	(8.6)

3 SHAREHOLDERS' OTHER INCOME

	Note	1990 £m	1989 £m
Investment return	7	148.0	135.1
Corporate expenditure		(25.8)	(24.7)
Interest on borrowings	12	(32.3)	(44.0)
Trading results from:		89.9	66.4
Investment management		6.7	16.0
Unit trusts and personal equity plans		(1.2)	1.7
Transfer to consolidated profit and loss account		95.4	84.1

(continued)

4 TAX

(i) Tax charged in the profit and loss account and in the long-term business revenue account.

The table below gives details of the tax charged on all profits and income earned to date included in the consolidated profit and loss account on page 33 and in the long-term business revenue account (see note 1 on page 39).

	Long-term business		General is and share		
	1990 £ m	1989 £m	1990 £m	1989 £m	
Corporation tax	43.5	32.8	(47.0)	(27.1)	
Double tax relief	(3.6)	(2.4)	(6.8)	(7.4)	
	39.9	30.4	(53.8)	(34.5)	
Tax on transfer of averaged realised gains (see note 6)			14.5	14.1	
Tax on franked investment income	81.9	55.8	5.9	6.0	
Overseas tax	49.2	48.8	19.4	17.6	
74.44	171.0	135.0	(14.0)	3.2	
Prior year adjustments	(60.8)	21.0	6.4	1.0	
	110.2	156.0	(7.6)	4.2	
Deferred tax					
Current year	(11.9)	5.7	(1.3)	(8.0)	
Prior years	(1.0)	(0.5)	13.3	2.2	
	97.3	161.2	4.4	(1.6)	
Shareholders' attributable tax	(128.1)	(111.8)	128.1	111.8	
	(30.8)	49.4	132.5	110.2	

The long-term business charge in 1990 has been reduced by £91.1m due to the utilisation of exceptional tax losses arising in the previous year.

(ii) Tax (credited to)/charged against reserves.

Tax credited to reserves was £35.0m (charge of £46.9m), as follows:

	Revaluation	Revaluation reserve		eserves
	1990 £m	1989 £m	1990 £m	1989 £m
Current tax	_		(41.4)	54.3
Deferred tax	4.2	1.5	2.2	(8.9)
	4.2	1.5	(39.2)	45.4

(iii) Deferred tax in the balance sheets.

Deferred tax in the balance sheet of the Company relates to short-term timing differences. Deferred tax in the consolidated balance sheet relates to:

	Potential liability 1990 £m	Amount provided 1990 £m	Potential liability 1989 £m	Amount provided 1989 £m
Short-term timing differences	41.1	40.7	34.3	33.3
Life assurance acquisition expenses	(16.8)	(16.3)	_	
Unrelieved losses carried forward	(8.6)	(16.1)	_	
Capital allowances	13.6	(0.7)	19.5	(4.7)
General insurance business reserves	(20.5)	1.2	(31.4)	(25.3)
	8.8	8.8	22.4	3.3

The maximum tax payable if investments were disposed of at the values shown is £695m (£1,767m). No provision has been made in the accounts for these amounts.

EXTRAORDINARY ITEMS Extraordinary income Profit on sale of Compagnie d'Assurance de l'Escaut SA (L'Escaut) Extraordinary charges Closure costs of estate agency operations Closure costs of overseas insurance agencies Extraordinary profit before and after tax 1990 £m 1989 £m 86.1 — (41.3) — (12.0) —

Closure costs of estate agency operations incorporate the full costs of disposal, including costs not yet incurred, net of estimated sale proceeds.

No tax is payable on the sale of L'Escaut due to the availability of losses.

6

Goodwill of £5.0m in respect of L'Escaut and of £226.4m in respect of estate agency operations was written off to reserves at the time of acquisition.

RESERVES		Deferred		
	Revaluation	realised gains	Retained	
	reserve	reserve	profit	Total
GROUP	£m	£m	£m	£m
Balance at beginning of year	311.7	83.9	273.4	669.0
Transfer to profit and loss account			(41.9)	(41.9)
Current year investment gains/(losses)				
Insurance companies: unrealised and realised	(130.4)	29.3		(101.1)
Non-insurance companies: unrealised	(73.0)			(73.0)
Tax on realised gains		(14.3)		(14.3)
Averaged losses/(gains)				
Transfer from/(to) general insurance revenue account (see note 7)	11.3	(22.3)		(11.0)
Transfer to shareholders' other income (see note 7)	(5.4)	(22.7)		(28.1)
Tax on transfer of realised gains		14.5		14.5
Transfer to profit and loss account	(5.9)			(5.9)
Transfer on sale of L'Escaut	(5.1)	(24.3)	29.4	
Exchange losses			(33.7)	(33.7)
General insurance claims handling expenses			(15.9)	(15.9)
Other movements	(0.9)		(13.1)	(14.0)
Balance at end of year	102.3	44.1	198.2	344.6

An additional provision of £18.1m was made for general insurance claims handling expenses. The prior year element of £15.9m has been charged directly to reserves.

COMPANY	Capital reserve £m	Profit and loss account £m	Total £m
Balance at beginning of year	129.0	98.3	227.3
Transfer of capital reserve	(129.0)	129.0	
Profit for the year		146.5	146.5
Dividend		(191.8)	(191.8)
Exchange losses		(17.0)	(17.0)
Balance at end of year	-	165.0	165.0

During 1990 Court approval was obtained for the Company to be released from an undertaking given when the capital reserve was established in 1986. Accordingly the balance on the reserve is now distributable and has been transferred to the profit and loss account.

(continued)

7 INVESTMENT RETURN

LONG-TERM BUSINESS			1990 £ m	1989 <i>E</i> 'm
Investment income			2,381.1	2,143.2
Lew investment expenses			96.7	80.0
			2,284.4	2,063.2
Current year investment gains/(losses): realised			237.4	633.7
unrealised			(3,412.5)	3,024.8
			(890.7)	5,721.7
	General i	nsurance	Sharel	olders
GENERAL INSURANCE AND SHAREHOLDERS	1990 £m	1989 £m	1990 £m	1989 £m
Investment income	124.0	121.0	85.4	78.4
Less investment expenses	2.3	2.6	1.6	1.7
	121.7	118.4	83.8	76.7
Averaged investment gains/(losses) of insurance companies: realised	22.3	21.1	22.7	26.3
unrealised	(11.3)	2.2	5.4	26.3
Current year realised investment gains of non-insurance companies	•		36.1	5.8
	132.7	141.7	148.0	135.1

BALANCE SHEETS		Long-ter	m business	General insurance and shareholders	
	Note	1990 £m	1989 £m	1990 ∠m	1989 £m
INVESTMENTS			· -		
Ordinary shares		13,514.0	15,414.0	536.5	781.6
Properties		5,132.8	5,982.3	37.0	40.3
British Government securities		2,138.7	2,144.9	93.6	200.3
Other fixed income securities		8,915.2	8,376.7	812.2	929.0
Mortgages and loans		1,212.8	1,604.5	57.3	71.9
Short-term deposits		1,425.7	1,519.7	402.4	241.6
		32,339.2	35,042.1	1,939.0	2,264.7
OTHER ASSETS					
Fixed assets		34.4	28.3	103.1	104.5
Tax recoverable		314.4	105.8	108.5	12.5
Debtors		1,023.5	954.3	769.4	716.5
Bank balances and cash		177.0	93.6	85.1	60.3
		1,549.3	1,182.0	1,066.1	893.8
TOTAL ASSETS		33,888.5	36,224.1	3,005.1	3,158.5
Lew liabilities					
Outstanding claims	10	139.8	141.2	550.8	532.3
Bank loans and overdrafts	9	314.0	230.3	12.9	8.5
Other borrowings	9	13.0	181.1	456.0	406.1
Tax		99.8	53.7	16.9	9.2
Deferred tax		21.5	29.6	(12.7)	(26.3
Final dividend				126.6	112.9
Other creditors		813.7	765.0	359.4	266.9
		1,401.8	1,400.9	1,509.9	1,309.6
TOTAL ASSETS LESS LIABILITIES		32,486.7	34,823.2	1,495.2	1,848.9
Lew general insurance fund	10			988.0	1,034.0
MINORITY INTERESTS				4.2	1.3
		32,486.7	34,823.2	503.0	813.6
LONG-TERM BUSINESS FUNDS AND RESERVES					
Insurance funds		26,697.0	25,097.9		
Investment and revaluation reserves		5,789.7	9,725.3		
SHAREHOLDERS' CAPITAL AND RESERVES				503.0	813.6
		32,486.7	34,823.2	503.0	813.6

BORROWINGS General insurance Company Long-term business and shareholders 1990 £m 1989 £m 1990 £m Bank loans and overdrafts (repayable on demand) 314.0 2.1 41.8 230.3 12.9 8.5 Secured loans: Canadian dollar borrowings (10.5% to 13%) 6.5 14.4 1.1 1.4 Australian dollar borrowings (13.5% to 18.6%) 5.2 137.3 US dollar mortgage 1989-1991 (8%) 1.3 1.5 Unsecured loans: Sterling commercial paper 1991 (13.1% to 14.2%) 44.6 Eurodollar commercial paper 1991 (7.8% to 8.4%) 82.2 SF200m 4.75% Guaranteed Bonds 1988-1998 73.0 87.4 DM300m 6% Guaranteed Notes 1987-1997 104.0 110.0 £150m 9.375% Guaranteed Bonds 2007 150.0 150.0 Floating Rate Notes 1995 47.0 57.0 Other 27.9 1.1 0.3 Total other borrowings 13.0 456.0 406.1 47.0 181.1 468.9 Total borrowings 2.1 88.8 327.0 411.4 414.6Borrowings are repayable as follows: Within one year or on demand 2.1 320.2 140.8 54.8 355.0 21.8 Between one and two years 5.6 44.3 1.1 Between two and five years 1.2 7.6 1.4 After five years 34.0 4.5 327.0 391.4

The Group has entered into a number of swap transactions in respect of the unsecured loans of the general insurance and shareholders' funds. As a result of these transactions, the effective liabilities for all the unsecured loans are US\$476.9m, DM300.0m and £103.8m. The weighted average rate of interest payable on these loans is 8.5%.

2.1

88.8

327.0

411.4

468.9

414.6

Under the terms of the Group's arrangements with its main United Kingdom banker, the bank has a right of set off between credit balances, other than those of long-term funds, and all overdrawn balances of those Group undertakings with similar arrangements.

10 GENERAL INSURANCE TECHNICAL RESERVES

	Gross 1990 £m	Reinsurance 1990 £m	Net 1990 £m	Gross 1989 £m	Reinsurance 1989 £m	Net 1989 £m
Unearned premiums	343.2	14.0	329.2	364.5	17.0	347.5
Deferred acquisition expenses	(65.6)	_	(65.6)	(69.2)	_	(69.2)
	277.6	14.0	263.6	295.3	17.0	278.3
Reinsurance and other funds	965.2	240.8	724.4	991.5	235.8	755.7
	1,242.8	254.8	988.0	1,286.8	252.8	1,034.0
Outstanding claims	598.2	47.4	550.8	605.3	73.0	532.3

Discounting has been applied to accident non-proportional reinsurance and discrete liability class direct business at the rate of 5% per annum. These liabilities have been discounted over their mean terms, of between three and seven years. The overall effect of discounting is to reduce the general insurance fund at 31 December 1990 by £85.1m (£79.8m) and to increase Group profit before tax by £10.6m (£5.1m).

(continued)

11 SHARE CAPITAL AND SHARE PREMIUM

Authorised share capital is £120,000,000 in 2,400,000,000 shares of 5p each.

Issued sharm of 5- seek fellowed	Number of		Share premium
Issued shares of 5p each fully paid	shares	£m	£'m
Balance at beginning of year	1,851,318,010	92.6	52.0
Shares issued to acquire estate agency businesses	1,963,267	0.1	3.2
Shares issued under share option schemes	6,190,167	0.3	6.6
Shares issued in lieu of dividends	1,834,526	0.1	3.5
Balance at end of year	1,861,305,970	93.1	65.3

Options outstanding under the Savings-Related and Executive Share Option Schemes at 31 December 1990 were:

Option period ending	Number of shares	Option price pence per share
1991	2,498,817	71.9 – 80.3
1992	1,009,510	105.0
1993	1,013,335	160.9
1994	1,415,995	157.2
1995	2,240,385	128.2 - 149.0
1996	3,813,616	167.0 – 177.1
1997	18,873,732	156.0 - 199.0
1998	2,777,500	150.0 166.4
1999	4,283,800	190.0 – 200.5
2000	6,555,945	192.5 197.0

12 INTEREST ON BORROWINGS

INTEREST ON BORROWINGS	Long-term b	n business	General insurance and shareholders	
	1990 £ m	1989 £m	1990 £m	1989 £m
Interest on borrowings repayable within 5 years	69.9	53.6	5.0	2.0
Interest on other borrowings	_	_	28.3	42.6
	69.9	53.6	33.3	44.6
Charged to:				
Long-term business revenue account	69.9	53.6		
General insurance revenue account			1.0	0.6
Shareholders' other income			32.3	44.0
	69.9	53.6	33.3	44.6

Interest charged to the long-term business revenue account and to the general insurance revenue account is deducted from investment income.

13 PENSION COSTS

The Group operates a number of pension schemes around the world. The major schemes are of the defined benefit type with scheme assets held in separate trustee administered funds.

The Group's main United Kingdom scheme, which covers 74% of scheme members in service within the Group, was valued as at 5 April 1990 by a qualified actuary who is an employee of the Group. The projected accrued benefits method was used and the principal actuarial assumptions adopted were investment return 9.5% per annum, pensionable earnings growth 8.0% per annum, increases to pensions in payment 4.5% per annum and dividend growth 4.5% per annum.

The market value of scheme assets at that date was £2,059m and the actuarial value of the assets was sufficient to cover 128% of the benefits that had accrued to members, allowing for expected future increases in earnings. As a result of the actuarial valuation, the employer's contribution rate was reduced from 16.0% to approximately 8.0% of pensionable earnings with effect from 1 December 1990, thereby spreading the actuarial surplus over the average remaining service lives of current employees after allowing for expected future increases in earnings.

The total pension cost for the Group was £68.9m (£69.1m) of which £2.8m (£5.1m) related to overseas schemes.

14 SUBSIDIARY UNDERTAKINGS

Particulars of principal subsidiary undertakings, wholly owned unless otherwise stated, are as follows:

Name	Class of share held	Country of incorporation or place of registration and principal operation
Jackson National Life Insurance Company*	Common Shares US\$1.15	United States of America
The Mercantile and General Reinsurance Company ple*	Shares £1	Scotland (operating principally in England)
The Prudential Assurance Company Limited	Shares 25p	England and Wales
Prudential Corporation Canada*	Common Shares C\$1	Canada
Prudential Holborn Limited*	Ordinary Shares £1	England and Wales
Prudential Life of Ireland Limited*	Ordinary Shares IR£1 (95%)	Republic of Ireland
Prudential Pensions Limited*	Shares £1	England and Wales
Prudential Portfolio Managers Limited	Ordinary Shares £1	England and Wales
Prudential Property Services Limited	Ordinary Shares £1	England and Wales

^{*}owned by a subsidiary undertaking of the Company.

The principal activity of these subsidiary undertakings is insurance with the exception of Prudential Holborn Limited, a financial services company, Prudential Portfolio Managers Limited, an investment management company, and Prudential Property Services Limited, a company providing estate agency and other related services.

Other subsidiary undertakings which do not materially affect the profit of the Group or the amount of its assets are not

During 1990 the financial year end of Prudential Property Services Limited was changed from 31 December to 30 June in order to assist with the orderly disposal of the business. The last accounting period ended on 30 June 1990. The Group accounts incorporate this company's management accounts for the full year.

15 COMMITMENTS

The Group is committed to capital expenditure not provided of £5.4m (£5.3m) and expenditure authorised but not contracted of £3.7m (£7.2m) in respect of purchases of fixed assets (other than investments).

AUDITORS' REMUNERATION

The remuneration of the auditors amounted to £2,461,000 (£2,405,000).

INVESTMENTS OF THE COMPANY

INVESTMENTS OF THE COMPANY	Shares in subsidiary undertakings £m	Loans to subsidiary undertakings Em
Balance at beginning of year	271.2	534.6
Exchange rate movements	_	(56.9)
Advances of new capital	75.0	95.5
Provision for diminution in value of investment in Prudential		
Property Services Limited	(120.0)	_
Balance at end of year	226.2	573.2

EXCHANGE RATES

The principal rates of exchange used for translation were:

		Value of 8	terling
	Currency	1000	1989
Australia	AS	2.50	2.04
Canada	CS	2.24	1.87
Republic of Ireland	IR₹	1.09	1.04
United States of America	US\$	1.93	1.61

(continued)

19 DIRECTORS' EMOLUMENTS

Aggregate directors' emoluments including pension contributions were £2,929,155 (£2,517,434), of which £333,029 (£301,102) were in respect of services as directors. Excluding pension contributions, the emoluments of the Chairmen during their respective periods of office were: Lord Hunt £31,250 (£68,750) and Sir Brian Corby £43,750. The emoluments of the highest paid director were £543,673 (£379,651). The emoluments of individual directors, including the Chairmen and the highest paid director, fell into the following bands:

Emoluments Number of directors Emoluments		Emoluments	Number of dire		
£ £	1990	1989	£	1990	1989
5,001 to 10,000	1	3	190,001 to 195,000		3
10,001 to 15,000	_	5	195,001 to 200,000		1
15,001 to 20,000	8	3	200,001 to 205,000	1	
20,001 to 25,000	_	1	205,001 to 210,000	1	_
30,001 to 35,000	3	2	220,001 to 225,000	1	1
40,001 to 45,000	1		230,001 to 235,000	1	_
65,001 to 70,000	_	1	260,001 to 265,000	1	_
135,001 to 140,000	1	man of the same of	310,001 to 315,000	_	1
170,001 to 175,000	_	1	375,001 to 380,000	_	1
185,001 to 190,000	1		540,001 to 545,000	1	_

20 LOANS TO AND TRANSACTIONS WITH DIRECTORS

	Liability at	Max liability	Liability at
(i) LOANS	31 Dec 1990	during 1990	1 Jan 1990
HOUSE PURCHASE LOANS			
J A Freeman	-	30,000	30,000
J Lock	30,000	30,000	30,000
M G Newmarch	_	29,950	29,950

The house purchase loans are secured on the personal residences of the directors and repayment will be made from endowment policies. Interest on different portions of the loans ranges from 3.5% to 10.0%, the terms being no more favourable than those which were normally available to members of the staff when the loans were made. There is no interest due and unpaid at 31 December 1990 on any of the above loans.

During the year certain interests in mortgage advances which had been made to employees and directors were transferred to a building society. The terms of the transfer provide for interest on all loans to be paid at an agreed commercial rate of interest but employees and directors continue to enjoy a beneficial rate of interest.

(ii) TRANSACTIONS

In 1987 the Company and Mr Newmarch jointly purchased a residence in London at a total price (excluding the expenses of purchase) of £772,500, of which Mr Newmarch contributed £225,000. The property is held by Prudential Leasing Services Limited (a wholly owned subsidiary undertaking of the Company) and Mr Newmarch, under the terms of a Trust Deed which apportions the expenses of maintenance and the proceeds of sale of the premises in the same proportions in which the purchase price was shared.

No other contract of significance subsisted at any time during the year in which a director is or was, for Stock Exchange purposes, materially interested.

21 DIRECTORS' INTERESTS

Options to subscribe for shares of 5p each in the Company Interest in shares of 5p The Prudential Savings-Related Share Option Scheme The Prudential Executive Share Option Scheme each of the Company Exercised Granted Granted Exercised Han 1990 31 Dec 1990 1 Jan 1990 in 1990 in 1990 1 Jan 1990 in 1990 in 1990 31 Dec 1990 M D Abrahams 12,000 12,000 R E Artus 15,595 16,357 263,200 263,200 Mrs M E Baker 2,500 2,500 Lord Butterfield 12,183 12,401 Sir Brian Corby 7,420 26,558 3,520 3,520 143,000 143,000 Sir Ronald Dearing 2,500 2,500 J A Freeman 6,534 13,303 11,699 2,403 6,670 7,432 272,000 157,000 429,000 Sir Victor Garland 2,500 2,500 Sir Trevor Holdsworth 5,261 5,518 Lord Hunt of Tanworth 13,250 13.250 Sir Alex Jarratt 12,000 12,000 H R Jenkins 491,100 491,100 2,500 2.544 2,500 445,100 M J Lawrence 2,500 4.830 4.830 45,000 490,100 J Lock 2,500 2,500 13,015 18,784 303,700 115,000 418,700 5.769 B Medhurst 24,780 22,170 11,640 2,403 6.670 7,373 269,900 150,000 419,900 P E Moody 12,000 12,000 1,404,695 1,392,695 J A S Neave M G Newmarch 3,183 3,337 13,015 4,807 17,822 367,600 270,000 637,600 J E Ramsden 14,400 14,400 C G Southgate 25,000 25,184

Except as stated above none of the directors had any interest in shares in, or debentures of, any Group company either at the beginning of the year or at the end of the year, or were granted or exercised any right to subscribe for shares in, or debentures of, any Group company during the year.

All interests disclosed above are beneficial interests except for 1,048 shares held by Mr Medhurst at 31 December 1990. With the exception of the interests of Mr Lock, who exercised an option to acquire 6,670 shares under the Prudential Savings-Related Share Option Scheme and who subsequently sold 3,500 shares, and Mr Newmarch, who also exercised an option to acquire 6,670 shares under the Prudential Savings-Related Share Option Scheme, there have been no changes in directors' interests between 31 December 1990 and 5 April 1991.

REPORT OF THE AUDITORS

to the members of Prudential Corporation plc

We have audited the accounts on pages 33 to 47 in accordance with Auditing Standards.

In our opinion, the balance sheet of the Company gives a true and fair view of the state of the Company's affairs at 31 December 1990 and has been properly prepared in accordance with the Companies Act 1985, and the consolidated accounts have been properly prepared in accordance with the provisions of the Companies Act 1985 applicable to insurance companies.

Coopers & Lybrand Deloitte Chartered Accountants

London

19 April 1991

FIVE YEAR REVIEW

	1990 £m	1989 £ m	1988 £m	1987 £m	1986 £m
SUMMARY OF RESULTS					
Profit/(loss) before tax from					
Long-term business	367.1	358.9	200.4	153.9	145.5
General insurance	(185.0)	(8.6)	87.4	41.0	18.3
Estate agency	(33.7)	(48.9)	17.2	4.5	(2.1)
Shareholders' other income	95.4	84.1	47.6	60.6	89.2
Profit on ordinary activities before tax	243.8	385.5	352.6	260.0	250.9
Tax	(132.5)	(110.2)	(107.9)	(67.7)	(71.3)
Minority interests	(0.1)	(0.4)	(0.2)	(0.2)	(1.1)
Profit on ordinary activities after tax	111.2	274.9	244.5	192.1	178.5
Extraordinary items	32.8	_		_	-
Profit attributable to shareholders after					
extraordinary items	144.0	274.9	244.5	192.1	178.5
Transfer from/(to) revaluation reserve	5.9	(28.5)	(13.0)	(17.6)	(44.4)
Dividends	(191.8)	(170.0)	(147.5)	(124.4)	(105.2)
Transfer (from)/to retained profit	(41.9)	76.4	84.0	50.1	28.9
SHARE STATISTICS					
Earnings per share	6.0p	14.9p	13.3p	10.6p	10.5p
Dividend per share	10.3p	9.2p	8.0p	6.8p	5.8p
Market price at 31 December	196.0p	236.5p	152.5p	164.2p	141.6p
INVESTMENTS AT MARKET VALUE					
Long-term business	32,339.2	35,042.1	27,350.0	23,528.2	22,741,1
General insurance and shareholders	1,939.0	2,264.7	2,059.1	1,952.5	1,974.7
Total investments	34,278.2	37,306.8	29,409.1	25,480.7	24,715.8
FUNDS AND RESERVES					
Long-term business funds and reserves	32,486.7	34,823.2	27,087.4	23,032.2	22,476.4
General insurance fund	988.0	1,034.0	874.9	825.6	823.8
Shareholders' capital and reserves	503.0	813.6	608.3	506.3	581.3

Where necessary, earnings per share, dividend per share and share price take account of the sub-division of the shares effected on 25 May 1988.

	1990 £ m	1989 £ m	1988 £m	1987 ℒ m	1986 £m
LONG-TERM BUSINESS					
ORDINARY LONG-TERM BUSINESS					
New business: annual premiums	598.2	567.4	431.7	294.5	253.7
single premiums	2,594.7	2,343.2	1,765.2	1,335.1	820.7
Gross premium income	4,874.2	4,381.0	3,385.7	2,672.6	2,049.8
Transfer from investment and revaluation reserves	627.4	888.6	497.4	452.2	339.0
Commission and expenses	865.8	827.1	661.2	497.8	377.8
Investment income	1,975.9	1,773.5	1,369.2	1,090.3	915.3
Policyholders' bonuses	1,105.4	1,035.8	778.5	669.4	656.5
Shareholders' profit before tax	291.2	283.7	160.3	119.4	110.9
INDUSTRIAL LIFE BUSINESS					
New business: annual premiums	64.8	65.4	66.0	81.9	78.3
single premiums	23.7	21.7	15.8	4.2	0.8
Gross premium income	405.7	410.2	411.6	392.7	373.4
Transfer from investment and revaluation reserves	337.5	640.0	217.0	227.0	198.0
Commission and expenses	215.3	205.8	176.1	166.4	158.4
Investment income	308.5	289.7	274.7	255.9	264.6
Policyholders' bonuses	468.8	463.6	341.8	323.2	320.9
Shareholders' profit before tax	75.9	75.2	40.1	34.5	34.6
GENERAL INSURANCE					
Gross premiums written	1,155.0	1,155.0	995.6	969.2	967.3
	1,155.0 (317.7)	1,155.0 (150.3)	995.6 (27.6)	969.2 (72.8)	967.3 (99.9)
Gross premiums written Underwriting result Investment income	(317.7) 121.7	1			
Gross premiums written Underwriting result	(317.7)	(150.3)	(27.6)	(72.8)	(99.9)
Gross premiums written Underwriting result Investment income	(317.7) 121.7	(150.3) 118.4	(27.6) 96.3	(72.8) 92.1	(99.9) 86.1
Gross premiums written Underwriting result Investment income Averaged investment gains	(317.7) 121.7 11.0	(150.3) 118.4 23.3	(27.6) 96.3 18.7	(72.8) 92.1 21.7	(99.9) 86.1 32.1
Gross premiums written Underwriting result Investment income Averaged investment gains (Loss)/profit before tax SHAREHOLDERS' OTHER INCOME	(317.7) 121.7 11.0 (185.0)	(150.3) 118.4 23.3 (8.6)	(27.6) 96.3 18.7 87.4	(72.8) 92.1 21.7 41.0	(99.9) 86.1 32.1 18.3
Gross premiums written Underwriting result Investment income Averaged investment gains (Loss)/profit before tax SHAREHOLDERS' OTHER INCOME Investment income	(317.7) 121.7 11.0 (185.0)	(150.3) 118.4 23.3 (8.6)	(27.6) 96.3 18.7 87.4	(72.8) 92.1 21.7 41.0	(99.9) 86.1 32.1 18.3
Gross premiums written Underwriting result Investment income Averaged investment gains (Loss)/profit before tax SHAREHOLDERS' OTHER INCOME Investment income Averaged investment gains of insurance companies Current year realised investment gains of	(317.7) 121.7 11.0 (185.0) 83.8 28.1	(150.3) 118.4 23.3 (8.6) 76.7 52.6	(27.6) 96.3 18.7 87.4	(72.8) 92.1 21.7 41.0	(99.9) 86.1 32.1 18.3 61.5 40.7
Gross premiums written Underwriting result Investment income Averaged investment gains (Loss)/profit before tax SHAREHOLDERS' OTHER INCOME Investment income Averaged investment gains of insurance companies Current year realised investment gains of non-insurance companies	(317.7) 121.7 11.0 (185.0) 83.8 28.1	(150.3) 118.4 23.3 (8.6) 76.7 52.6	(27.6) 96.3 18.7 87.4	(72.8) 92.1 21.7 41.0 62.3 32.3	(99.9) 86.1 32.1 18.3 61.5 40.7
Gross premiums written Underwriting result Investment income Averaged investment gains (Loss)/profit before tax SHAREHOLDERS' OTHER INCOME Investment income Averaged investment gains of insurance companies Current year realised investment gains of non-insurance companies Corporate expenditure	(317.7) 121.7 11.0 (185.0) 83.8 28.1	(150.3) 118.4 23.3 (8.6) 76.7 52.6	(27.6) 96.3 18.7 87.4	(72.8) 92.1 21.7 41.0 62.3 32.3 7.7 (16.9)	(99.9) 86.1 32.1 18.3 61.5 40.7
Gross premiums written Underwriting result Investment income Averaged investment gains (Loss)/profit before tax SHAREHOLDERS' OTHER INCOME Investment income Averaged investment gains of insurance companies Current year realised investment gains of non-insurance companies	(317.7) 121.7 11.0 (185.0) 83.8 28.1	(150.3) 118.4 23.3 (8.6) 76.7 52.6	(27.6) 96.3 18.7 87.4	(72.8) 92.1 21.7 41.0 62.3 32.3	(99.9) 86.1 32.1 18.3 61.5 40.7
Gross premiums written Underwriting result Investment income Averaged investment gains (Loss)/profit before tax SHAREHOLDERS' OTHER INCOME Investment income Averaged investment gains of insurance companies Current year realised investment gains of non-insurance companies Corporate expenditure	(317.7) 121.7 11.0 (185.0) 83.8 28.1 36.1 (25.8)	(150.3) 118.4 23.3 (8.6) 76.7 52.6 5.8 (24.7)	(27.6) 96.3 18.7 87.4 56.3 33.2 6.2 (12.6)	(72.8) 92.1 21.7 41.0 62.3 32.3 7.7 (16.9)	(99.9) 86.1 32.1 18.3 61.5 40.7
Gross premiums written Underwriting result Investment income Averaged investment gains (Loss)/profit before tax SHAREHOLDERS' OTHER INCOME Investment income Averaged investment gains of insurance companies Current year realised investment gains of non-insurance companies Corporate expenditure Interest on borrowings	(317.7) 121.7 11.0 (185.0) 83.8 28.1 36.1 (25.8)	(150.3) 118.4 23.3 (8.6) 76.7 52.6 5.8 (24.7)	(27.6) 96.3 18.7 87.4 56.3 33.2 6.2 (12.6)	(72.8) 92.1 21.7 41.0 62.3 32.3 7.7 (16.9)	(99.9) 86.1 32.1 18.3 61.5 40.7
Gross premiums written Underwriting result Investment income Averaged investment gains (Loss)/profit before tax SHAREHOLDERS' OTHER INCOME Investment income Averaged investment gains of insurance companies Current year realised investment gains of non-insurance companies Corporate expenditure Interest on borrowings Trading results from	(317.7) 121.7 11.0 (185.0) 83.8 28.1 36.1 (25.8) (32.3)	(150.3) 118.4 23.3 (8.6) 76.7 52.6 5.8 (24.7) (44.0)	(27.6) 96.3 18.7 87.4 56.3 33.2 6.2 (12.6) (39.6)	(72.8) 92.1 21.7 41.0 62.3 32.3 7.7 (16.9) (37.3)	(99.9) 86.1 32.1 18.3 61.5 40.7 3.3 (9.9) (12.4)

		New	business		G	Gross		
LONG-TERM BUSINESS	Annual p	ual premiums Single pren		remiums		n income	Profit b	efore tax
	1990 £m	1989 (m	1990 £ m	1989 £m	[990 £m	1989 ('m	1990 £m	1989 ('m
ANALYSIS BY TERRITORY United Kingdom Individual business	·							
Pensions	134.0	138.8	405.4	270.2	855.2	619.8	56.1	48.2
Ver Continuement/Annuity	162.0	137.1	39.9	27.5	883.1	826.4	167.8	168.9
Linked (helpens.	11.2	11.7	91.2	88.1	156.7	160.3	0.3	4.6
Corporate pensions .	32.0	38.2	389.3	390.0	506.5	492.6	19.3	19.1
VTotal United Kingdom	339.2	325.8	925.8	775.8	2,401.5	2,099.1	243.5	240.8
Australia - Air/News	45.1	55.4	197.0	200.3	372.7	372.9	15.1	15.
Canada Dir (Reup, 1	16.0	17.9	182.3	190.8	296.4	319.5	6.6	8.3
Republic of Ireland	8.1	8.2	30.4	68.5	61.7	95.2	4.0	4.9
USA. O'alluno.	(86.1	83.9	(1,170.3	1,028.5	1,473.5	1,310.7	27.2	32.9
Other countries	30.3	30.4	51.9	52.6	160.2	170.2	4.5	5.
Total International	185.6	195.8	1,631.9	1,540.7	2,364.5	2,268.5	57.4	67.
Mercantile and General Reinsurance	138.2	111.2	60.7	48.4	513.9	423.6	66.2	51.0
Group Total	663.0	632.8	2,618.4	2,364.9	5,279.9	4,791.2	367.1	358.9
ANALYSIS BY TYPE OF BUSINESS								
Pensions	172.0	182.5	802.0	663.1	1,393.6	1,145.6	75.4	67.
Endowment/Annuity	387.4	346.8	1,608.2	1,487.0	3,317.9	3,105.7	274.1	272.0
tinke d	20.8	23.9	206.7	214.5	315.7	328.5	4.7	10.2
Permanent health	82.8	79.6	1.5	0.3	252.7	211.4	12.9	9.
Group Total	663.0	632.8	2,618.4	2,364.9	5,279.9	4,791.2	367.1	358.9

Total net premium income amounted to ₹5,189.9m (₹4,721.2m).

GENERAL INSURANCE	Gross premiums written		Underwriting result		Investment return		(Loss) profit before tax	
	I990 ('m	1989 £m	1990 £ m	1989 (m	 1990 ₹ m	 1989 <i>L</i> im	1990 £m	 !989 ∉ m
United Kingdom	•							
Home Service								
Domestic property	194.3	174.1	(66.8)	5.3	9.2	11.5	(57.6)	16.8
Motor	71.6	70.3	(12.7)	(8.7)	8.4	8.1	(4.3)	(0.6)
	265.9	244.4	(79.5)	(3.4)	17.6	19.6	(61.9)	16.2
Commercial and broker								
Personal lines	43.5	44.0	(18.8)	(0.3)	4.0	3.7	(14.8)	3.4
Commercial lines	227.6	201.9	(59.1)	(14.7)	26.8	19.9	(32.3)	5.2
-MO	271.1	245.9	(77.9)	(15.0)	30.8	23.6	(47.1)	8.6
Total United Kingdom	537.0	490.3	(157.4)	(18.4)	48.4	43.2	(109.0)	24.8
Belgium	55.0	68.6	(15.3)	(12.4)	6.0	9.0	(9.3)	(3.4)
Canada	140.2	159.4	(9.1)	(15.0)	12.3	14.6	3.2	(0.4)
London market and other countries	56.0	62.3	(15.4)	(8.0)	10.3	9.8	(5.1)	1.8
Marine and aviation	62.5	55.1	(10.5)	(8.5)	5.9	5.8	(4.6)	(2.7)
Total International	313.7	345.4	(50.3)	(43.9)	34.5	39.2	(15.8)	(4.7)
Mercantile and General Reinsurance								
Parent company UK								
Fire and accident proportional	97.2	102.9	(31.6)	(4.7)	9.1	15.1	(22.5)	10.4
Fire and accident non-proportional	49.3	47.3	(39.1)	(20.4)	18.7	22.8	(20.4)	2.4
Marine and aviation	32.9	41.5	(29.1)	(55.1)	7.1	6.0	(22.0)	(49.1)
Overseas subsidiary undertakings	124.9	127.6	(10.2)	(7.8)	14.9	15.4	4.7	7.6
Total Mercantile and General			. =					
Reinsurance	304.3	319.3	(110.0)	(88.0)	49.8	59.3	(60.2)	(28.7)
Group Total	1,155.0	1,155.0	(317.7)	(150.3)	132.7	141.7	(185.0)	(8.6)

Total net premiums written amounted to £1,025.5m (£1,037.1m).

Hapaby
Cao
MAT

Lissoapelo Renio

50

INVESTMENT MANAGEMENT

	Long-term business		General insurance and shareholders		Other funds under management		Total	
	1990 £m	1989 £ m	1990 £m	1989 £ m	1990 £m	1989 £m	1990 €m	1989 £m
MARKET VALUES OF FUNDS UNDER MANAGEMENT								
Ordinary shares	13,514.0	15,414.0	536.5	781.6	7,020.3	7,988.7	21,070.8	24,184.3
Properties	5,132.8	5,982.3	37.0	40.3	279.7	200.7	5,449.5	6,223.3
British Government securities	2,138.7	2,144.9	93.6	200.3	762.0	401.7	2,994.3	2,746.9
Other fixed income securities	8,915.2	8,376.7	812.2	929.0	239.2	277.3	9,966.6	9,583.0
Mortgages and loans	1,212.8	1,604.5	57.3	71.9	3.9	6.7	1,274.0	1,683.
Short-term deposits	1,425.7	1,519.7	402.4	241.6	687.0	906.2	2,515.1	2,667.
	32,339.2	35,042.1	1,939.0	2,264.7	8,992.1	9,781.3	43,270.3	47,088.
NET INVESTMENT IN YEAR— FUNDS ARISING IN THE UK	· 7 ₄₇₁	_		E74.2				
Ordinary shares	671.0	405.6	(25.2)	(27.0)	(94.3)	1,253.7	551.6	1,632.3
Properties	(152.3)	(142.5)	`(3.3)	(6.5)	` _′	3.7	(155.6)	(145.3
British Government securities	38.6	(522.8)	(92.7)	1.0	35.5	(385.4)	(28.4)	(907.2
Other fixed income securities	350.9	628.4	73.2	5.2	(1.7)	12.3	441.8	645.9
Short-term deposits	(92.2)	304.4	87.3	(132.0)	24.3	246.8	149.8	419.
	816.0	673.1	39.3	(159.3)	(36.2)	1,131.1	959.2	1,644.9
Ordinary shares Properties Fixed income securities Short-term deposits	199.9 35.6 1,555.1 65.8	98.7 43.8 1,413.2 186.2	(70.4) (9.3) 31.6 (24.6)	(0.2) (0.8) 120.2 (28.1)	1.2 - 0.7 (0.2)	23.4 - 2.9 (1.4)	130.7 26.3 1,587.4) 41.0	121.9 43.0 1,536.3 156.7
	1,856.4	1,741.9	(72.7)	91.1	1.7	24.9	1,785.4	1,857.9
INVESTMENT MANAGEMENT	<u> </u>						1990 £m	1989 € n
Net new monies Segregated pension funds Unit trusts and personal equity	plans						54.5 (32.7)	1,286.2 (4.0
Other funds							3.6 25.4	1,310.3
	·						25.4	1,710.
UNIT TRUSTS AND PER	SONAL EC	QUITY	PLANS ———				1990 £ m	1989 £n
Sales by field staff							34.9	69.7
Other sales							174.3	194.5
Total sales							209.2	264.2
Repurchases							(241.9)	(268.8
Net repurchases							(32.7)	(4.0

GROUP MANAGEMENT

GROUP EXECUTIVE EXECUTIVE DIRECTORS

MICHAEL NEWMARCH
Group Chief Executive

ANTHONY FREEMAN FCA FCMA

Managing Director. Home Service Division HUGH JENKINS FRICS FPMI

Chief Executive, Prudential Portfolio Managers

MICHAEL LAWRENCE FCA
Group Finance Director

JOHN LOCK FOR

Managing Director, Mercantile and General Reinsurance

BRIAN MEDHURST FIA

Managing Director. International Division

GROUP SERVICES

MICHAEL LAWRENCE FCA

Group Finance Director

MICHAEL COLE

Group Taxation Manager

JAMES JACK CA

Controller, Group Accounting

GEOFFREY LEVY FCA
Controller, Group Financial Review

DAVID J WESTBY ACIB FCT

Group Treasurer

MALCOLM RIVERS FCA

Group Chief Internal Auditor

HUGH JARVIS FIA

Group Chief Actuary

PETER NOWELL FIA

Group Chief Actuary, Designate

DAVID LINNELL FIA FPMI

Group Actuary and Compliance Officer

ALAN BRAKEFIELD Solicitor LLB

Group Legal Advisor

DON SIRKETT

General Manager, Group Strategic Planning

GEOFFREY KEEYS FIPM

Director of Personnel and Business Services

ANDREW JONES MIPM

Group Personnel Policy Manager

NICHOLAS ALLISTON

Director of Prudential Business Services

ANDREW PINDER

Director of Management Services

JEREMY WYATT

Director of Corporate Communications

PETER RAWSON FCCA

Group Secretary

HOME SERVICE DIVISION

MICHAEL NEWMARCH

Chairman

ANTHONY FREEMAN FCA FCMA

Managing Director

DEREK AUSTEN FCA

Finance Director

COLIN BLYTHE FCCA

Business Processing Director

ANDREW PINDER

Systems Director

RAOUL PINNELL Dip M

Marketing Director

JOHN SAVAGE FIA FPMI

Director and Actuary

TERRY SHRIMPTON

Director and General Manager. Field Operations

BILL THURSTON

Personnel Director

PRUDENTIAL MORTGAGE COMPANY

DEREK AUSTEN FCA

Chairman

WILLIAM MILLS FCCA

Director and General Manager

RICHARD FIELD

Development Director

GENERAL INSURANCE DIVISION

ANTHONY FREEMAN FCA FCMA

Chairman

IOHN POWELL ACIB

Managing Director

GORDON HART FOIL

Business Operations Director

ANDREW PYE FOR

Marketing Director

PHILLIP SMITH FCMA

Finance Director

DAVID WEST FBCS

Information Systems Director

PRUDENTIAL FINANCIAL SERVICES

MICHAEL NEWMARCH

Chairman

KEITH BEDELL-PEARCE

Chief Executive

TREVOR PULLEN

Operations Director

Prudential Holborn

ALAN WREN

Managing Director

STEVE BESENT

Information Technology Director

JOHN BROWNE D.Phil. (Oxon)

Business Planning Director

DAVE CHEESEMAN FIA

Chief Actuary

JUSTIN HARRINGTON FCA

Finance Director

TONY KEMPSTER MBA FCII ACIS

Sales and Marketing Director

STEPHEN KING

Personnel Director

Prudential Corporate Pensions

BOB BRIDGES FOILAPMI

Sales Director

RICHARD GAWTHORNE FCA

Finance Director

DAVID GREY FBCS

Management Services Director

ROGER HUNT ACIL FPMI

Marketing Director

KIM LERCHE-THOMSEN FIA

Money Purchase and Annuities Director

MIKE SHELLEY FIA

Chief Actuary

PRUDENTIAL PORTFOLIO MANAGERS

MICHAEL NEW/MARCH

Chairman

HUGH JENKINS FRICS FPMI

Chief Executive

LORRAINE BALDRY

Business Management Director

RICHARD BREWSTER ACA ATII

Finance Director

PAUL BROOKS

Managing Director, Venture Managers

CHRISTOPHER CHEETHAM

Investment Strategy Director

MICHAEL DENHAM

Fixed Interest Director

RODNEY DENNIS

Equities Director

CHRISTOPHER EDWARDS FRICS

Property Portfolio Management Director

JULIAN GELL

Personnel Director

DAVID HANSON FIA

Administration Director

HUW JONES

Corporate Finance Director

RONNIE SAVAGE

Information Technology Systems Director

RUSS SWANSEN

Executive Via President (PPM America Inc)

JACKSON NATIONAL LIFE

MICHAEL NEWMARCH

Chairman

DAVID PASANT

President and Chief Executive Officer

JAMES SUTCLIFFE FIA

Chief Operating Officer

JOHN KNUTSON

Finance Director

MERCANTILE AND GENERAL REINSURANCE

MICHAEL NEWMARCH

Chairman

JOHN LOCK FCII

Managing Director

MICHAEL LAWRENCE FCA

Director

JOHN AUSTIN

General Manager

MICHAEL HARVEY FCA

General Manager

ROGER SANSOM FIA

General Manager

MICHAEL BROWN FIA ASA

Chief Actuary and General Manager

STEPHEN FRANCE FAIL

Managing Director, Australia

ANTHONY HART FFA AIA ASA

Managing Director, South Africa

PAUL HAWKSWORTH

President, USA Non-Life

PETER PATTERSON FSA FCIA

President and Chief Executive Officer, USA Life:

Canada Life and Non-Life

ROBERT HOWE FIA

Actuary

INTERNATIONAL DIVISION

BRIAN MEDHURST FIA

Managing Director

ROBIN BARRACLOUGH FCII

Property and Casualty Director

GRAHAM CLAY FIA

Director and Actuary

ADRIAN DALY FIA

Regional Director Europe

ROBERT HEAD ACA ACH

Finance Director

Australia

The Prudential Assurance Company Limited

BARRIE MARTIN AAU

Managing Director

PIETER FRANZEN AAII FSIA

General Manager

Canada

The Prudential Assurance Company Limited

JOHN ROWEN FIIC

President, Property and Casualty Operations

MICHAEL BECK FSA FCIA

President, Life Health and Pensions Operations

Holland

Prudential Leven NV

JAN TH H de BEER

Directeur

Hong Kong

The Prudential Assurance Company Limited

MARK TUCKER ACA

General Manager

Italy

Prudential Vita SpA

GIOVANNI BOSSI

Direttore Generale

New Zealand

The Prudential Assurance Company

New Zealand Limited

BARRIE MARTIN AAH

Managing Director

DAVID EVANS

General Manager

Republic of Ireland

Prudential Life of Ireland Limited

FRANK MACHUGH

Managing Director

WILLIAM HANNAN FIA

Finance Director and Actuary

Singapore

The Prudential Assurance Company

Singapore Pte Limited

TREVOR PERRY

Managing Director